Relevance Feedback and Query Expansion

Berlin Chen

Department of Computer Science & Information Engineering National Taiwan Normal University

References:

- 1. Modern Information Retrieval, Chapter 5 & Teaching material
- 2. Introduction to Information Retrieval, Chapter 9

Introduction

- Users have no detailed knowledge of
 - The collection makeup
 - The retrieval environment

Difficult to formulate queries

- Yet, most users often need to reformulate their queries to obtain the results of their interest
 - Thus, the first query formulation should be treated as an initial attempt to retrieve relevant information
 - Documents initially retrieved could be analyzed for relevance and used to improve the initial query

Introduction (cont.)

- The process of query modification is commonly referred as
 - Relevance feedback, when the user provides information on relevant documents to a query, or
 - Query expansion, when information related to the query is used to expand it
- We refer to both of them as feedback methods

Note also that, in most collections, the same concept may be referred to using different words

- This issue, known as synonymy, has an impact on the recall of most IR systems

Introduction (cont.)

- Two basic approaches of feedback methods:
 - Explicit feedback, in which the information for query reformulation is provided directly by the users, and
 - Implicit feedback, in which the information for query reformulation is implicitly derived by the system

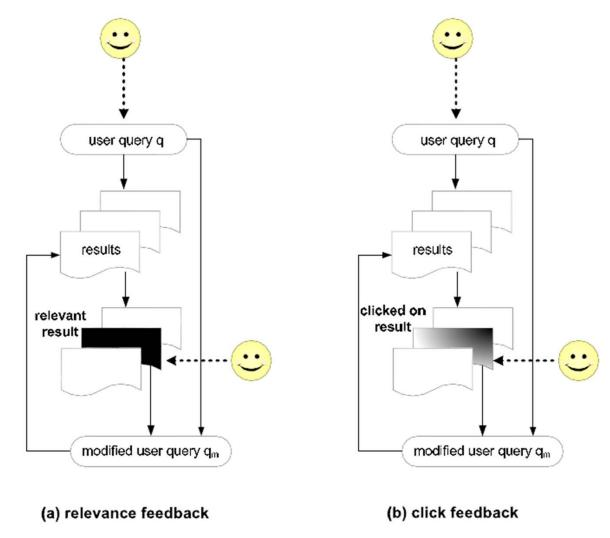
- Consider a set of documents Dr that are known to be relevant to the current query q
- In relevance feedback, the documents in D_r are used to transform q into a modified query q_m
- However, obtaining information on documents relevant to a query requires the direct interference of the user
 - Most users are unwilling to provide this information, particularly in the Web

- Because of this high cost, the idea of relevance feedback has been relaxed over the years
- Instead of asking the users for the relevant documents, we could:
 - Look at documents they have clicked on; or
 - Look at terms belonging to the top documents in the result set
- In both cases, it is expect that the feedback cycle will produce results of higher quality

- A feedback cycle is composed of two basic steps:
 - Determine feedback information that is either related or expected to be related to the original query q and
 - Determine how to transform query q to take this information effectively into account
- The first step can be accomplished in two distinct ways:
 - Obtain the feedback information explicitly from the users
 - Obtain the feedback information implicitly from the query results or from external sources such as a thesaurus

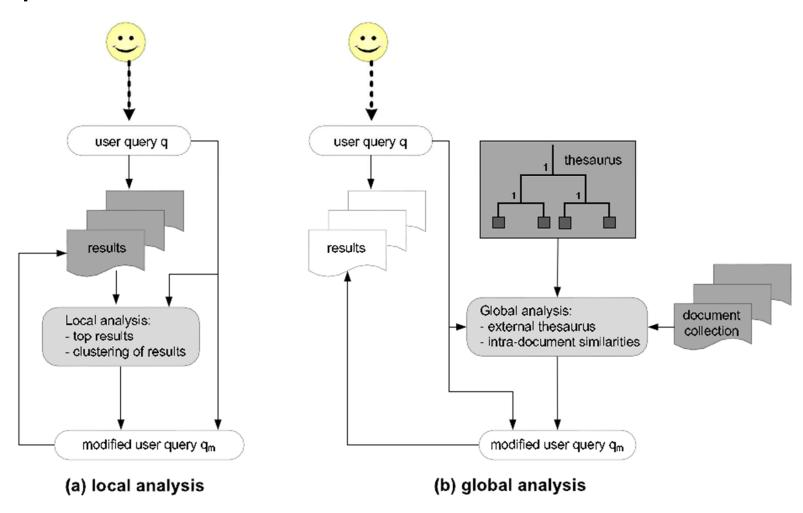
- In an explicit relevance feedback cycle, the feedback information is provided directly by the users
- However, collecting feedback information is expensive and time consuming
- In the Web, user clicks on search results constitute a new source of feedback information
- A click indicate a document that is of interest to the user in the context of the current query
 - Notice that a click does not necessarily indicate a document that is relevant to the query

Explicit Feedback Information



- In an implicit relevance feedback cycle, the feedback information is derived implicitly by the system
- There are two basic approaches for compiling implicit feedback information:
 - Local analysis, which derives the feedback information from the top ranked documents in the result set
 - Global analysis, which derives the feedback information from external sources such as a thesaurus

Implicit Feedback Information



- Implicit Feedback Information
 - Obviously, the feedback information is not necessarily related to the current query, which makes its utilization more challenging than information provided explicitly by the users
 - Despite that, since implicit information is abundant and can be gathered at very low cost, there has been a persistent interest in using implicit information to improve query results.

Summary of Feedback Methods

- Feedback information from the user
 - Relevance feedback
 - With vector, probabilistic models et al.
- Information derived from the set of documents initially retrieved (called local set of documents)
 - Local analysis
 - Local clustering, local context analysis
- Global information derived from document collection
 - Global analysis
 - Similar thesaurus or statistical thesaurus

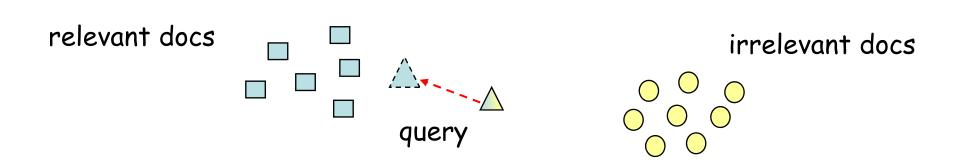
Explicit Relevance Feedback

Explicit Relevance Feedback

- In a classic relevance feedback cycle, the user is presented with a list of the retrieved documents
- Then, the user examines them and marks those that are relevant
- In practice, only the top 10 (or 20) ranked documents need to be examined
- The main idea consists of
 - Selecting important terms from the documents that have been identified as relevant, and
 - Enhancing the importance of these terms in a new query formulation

Explicit Relevance Feedback (cont.)

- Expected effect: the new query will be moved towards the relevant docs and away from the nonrelevant ones
- Early experiments have shown good improvements in precision for small test collections



Explicit Relevance Feedback (cont.)

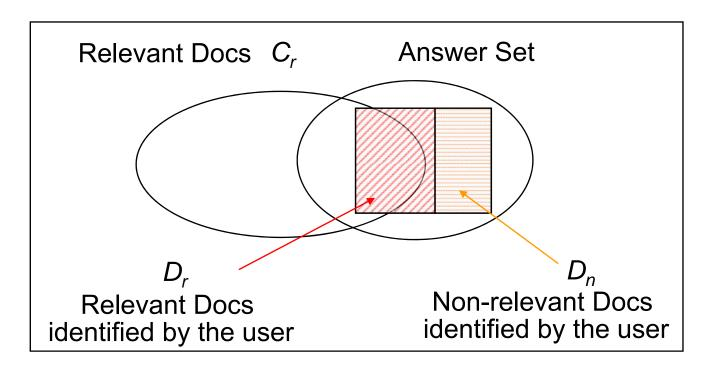
- Relevance feedback presents the following characteristics:
 - It shields the user from the details of the query reformulation process (all the user has to provide is a relevance judgment)
 - It breaks down the whole searching task into a sequence of small steps which are easier to grasp
 - Provide a controlled process designed to emphasize some terms (relevant ones) and de-emphasize others (non-relevant ones)

Vector Model: The Rocchio Method

Premises

- Documents identified as relevant (to a given query)
 have similarities among themselves
- Further, non-relevant docs have term-weight vectors which are dissimilar from the relevant documents
- The basic idea of the Rocchio Method is to reformulate the query such that it gets:
 - Closer to the neighborhood of the relevant documents in the vector space, and
 - Away from the neighborhood of the non-relevant documents

Terminology



Doc Collection with size N

Optimal Condition

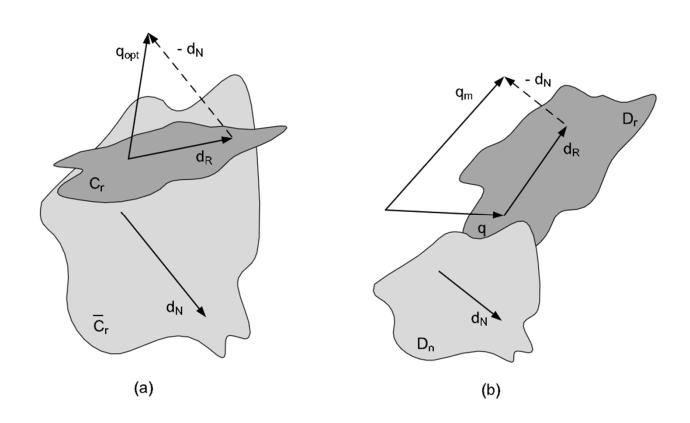
– The complete set of relevant docs C_r to a given query q is known in advance

$$\vec{q}_{opt} = \frac{1}{|C_r|} \sum_{\forall \vec{d}_i \in C_r} \vec{d}_i - \frac{1}{N - |C_r|} \sum_{\forall \vec{d}_j \notin C_r} \vec{d}_j$$

Elements in the final vector representation should be kept nonnegative (to be in the positive quadrant of the vector space)

- **Problem:** the complete set of relevant docs C_r are not known a priori

• **Solution**: we can formulate an initial query and to incrementally change the initial query vector



 In Practice: There are three classic and similar ways to calculate the modified query

1. Standard_Rocchio

$$\vec{q}_{_{m}} = \alpha \cdot \vec{q} + \frac{\beta}{\mid D_{_{r}} \mid} \cdot \sum_{\forall \vec{d}_{i} \in \mathit{Dr}} \vec{d}_{_{i}} - \frac{\gamma}{\mid D_{_{n}} \mid} \cdot \sum_{\forall \vec{d}_{j} \in \mathit{Dn}} \vec{d}_{_{j}}$$
 modified query

2. Ide_Regular

initial/original query

$$\vec{q}_m = \alpha \cdot \vec{q} + \beta \cdot \sum_{\forall \vec{d}_i \in Dr} \vec{d}_i - \gamma \cdot \sum_{\forall \vec{d}_j \in Dn} \vec{d}_j$$
 positive quadrant of the vector space)

Elements in the final vector representation should be kept nonnegative (to be in the positive quadrant of the vector space)

The highest ranked

3. Ide_Dec_Hi

non-relevant doc $\begin{pmatrix} \vec{d}_j \end{pmatrix}$

$$\vec{q}_m = \alpha \cdot \vec{q} + \beta \cdot \sum_{\forall \vec{d} \in Dr} \vec{d}_i - \gamma \cdot \max_{non-relevant} (\vec{d}_j)$$

Positive feedback turns out to be much more valuable than negative feedback.

Some Observations

- Similar results were achieved for the above three approach (Dec-Hi slightly better in the past)
- Usually, constant β is bigger than γ (why?)
- In Practice (cont.)
 - More about the constants
 - Rocchio, 1971: α=1
 - Ide, 1971: $\alpha = \beta = \gamma = 1$
 - Positive feedback strategy: γ=0

In implementation, terms occurring in the relevant or non-relevant documents can be used in toto or selectively to reweight/argument or be moved from the initial query.

More on Explicit Relevance Feedback

- Advantages
 - Simple, good results
 - Modified term weights are computed directly from the retrieved docs
- Disadvantages
 - No optimality criterion
 - Empirical and heuristic

(what if relevant documents belong to multiple clusters?)

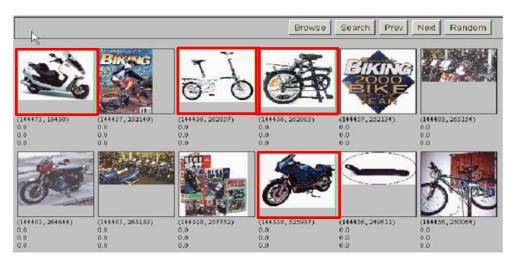
- High computing cost (potentially long response time)
 - Only reweight certain prominent terms in relevant docs?
- There are still cases where relevance feedback alone is not sufficient: e.g., misspellings, cross-language IR, mismatch of searcher's versus collection vocabularies

More on Explicit Relevance Feedback (cont.)

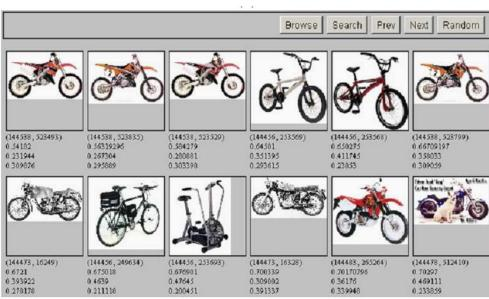
- Have a side effect:
 - Tack a user's evolving information need
 - Seeing some documents may lead users to refine their understanding of the information they are seeking
- However, most Web search users would like to complete their search in a single interaction
 - Relevance feedback is mainly a recall enhancing strategy and Web search users are only rarely concerned with getting sufficient recall
 - An important more recent thread of work is the use of clickthrough data (through query log mining or clickstream mining) to provide indirect/implicit relevance feedback (to be discussed later on!)

Explicit Relevance Feedback for Image Search

The retrieved results with the initial text query"bike"



The new top-ranked results calculated after a round of relevance feedback



Relevance Feedback for Probabilistic Model

Roberston & Sparck Jones 1976

Similarity Measure

$$sim(d_j,q) \approx \sum_{i=1}^t w_{i,q} \times w_{i,j} \times \left[\log \frac{P(k_i \mid R)}{1 - P(k_i \mid R)} + \log \frac{1 - P(k_i \mid \overline{R})}{P(k_i \mid \overline{R})}\right]$$

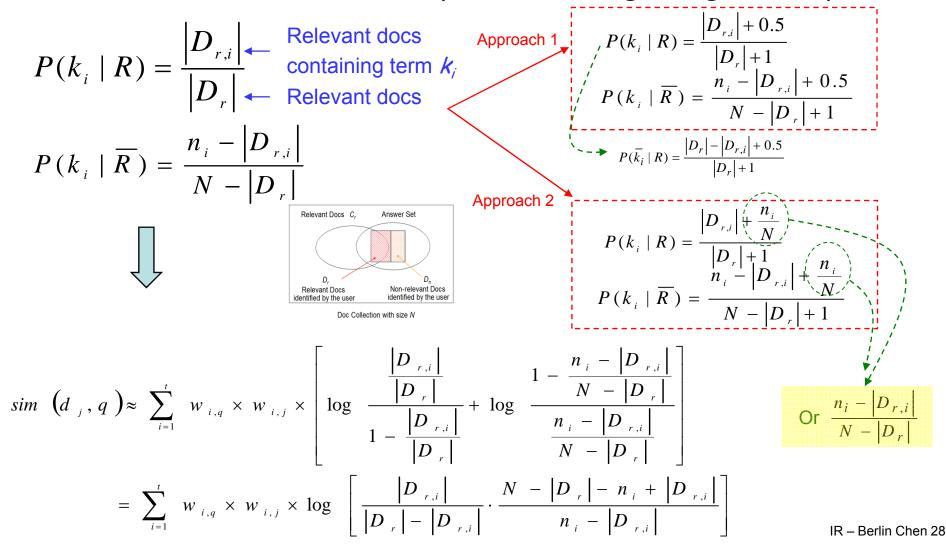
prob. of observing term k_i in the Binary weights (0 or 1) are used set of relevant docs

- Initial Search (with some assumptions)
 - $P(k_i | R) = 0.5$: is constant for all indexing terms

$$= \sum_{i=1}^{t} w_{i,q} \times w_{i,j} \times \log \frac{N - n_i}{n_i}$$

Relevance Feedback for Probabilistic Model (cont.)

Relevance feedback (term reweighting alone)



Relevance Feedback for Probabilistic Model (cont.)

Advantages

- Feedback process is directly related to the derivation of new weights for query terms
- The term reweighting is optimal under the assumptions of term independence and binary doc indexing

Disadvantages

- Document term weights are not taken into account
- Weights of terms in previous query formulations are disregarded
- No query expansion is used
 - The same set of index terms in the original query is reweighted over and over again

A Variant of Probabilistic Term Reweighting

Croft 1983

Differences

http://ciir.cs.umass.edu/

- Distinct initial search assumptions
- Within-document frequency weight included
- Initial search (assumptions)

$$sim(d_{j},q) \propto \sum_{i=1}^{t} w_{i,q} w_{i,j} F_{i,j,q}$$

$$F_{i,j,q} = (C + idf_{i}) \overline{f}_{i,j} \qquad \overline{f}_{i,j} = K + (1 + K) \frac{f_{i,j}}{\max(f_{i,j})}$$

~ Inversed document frequency ~ Term frequency

(normalized with the maximum within-document frequency)

C and K are adjusted with respect to the doc collection

A Variant of Probabilistic Term Reweighting (cont.)

· Relevance feedback

$$F_{i,j,q} = (C + \log \frac{P(k_i | R)}{1 - P(k_i | R)} + \log \frac{1 - P(k_i | R)}{P(k_i | \overline{R})}) \overline{f}_{i,j}$$

$$P(k_{i} | R) = \frac{|D_{r,i}| + 0.5}{|D_{r}| + 1}$$

$$P(k_{i} | \overline{R}) = \frac{n_{i} - |D_{r,i}| + 0.5}{N - |D_{r}| + 1}$$

A Variant of Probabilistic Term Reweighting (cont.)

Advantages

- The within-doc frequencies are considered
- A normalized version of these frequencies is adopted
- Constants C and K are introduced for greater flexibility

Disadvantages

- More complex formulation
- No query expansion (just reweighting of index terms)

Evaluation of Relevance Feedback Strategies

- Recall-precision figures of user reference feedback is unrealistic
 - Since the user has seen the docs during reference feedback
 - A significant part of the improvement results from the higher ranks assigned to the set R of seen relevant docs

 $\vec{q}_{\scriptscriptstyle m} = \alpha \cdot \vec{q} + \frac{\beta}{\mid D_{\scriptscriptstyle r} \mid} \cdot \sum_{\substack{\overrightarrow{d}_{i} \in Dr}} \vec{d}_{\scriptscriptstyle i} - \frac{\gamma}{\mid D_{\scriptscriptstyle n} \mid} \cdot \sum_{\substack{\forall \overrightarrow{d}_{j} \in Dn}} \vec{d}$ modified query original query

Doc Collection with size N

Answer Set

Non-relevant Docs

identified by the user

Relevant Docs C.

 The real gains in retrieval performance should be measured based on the docs not seen by the user yet

Evaluation of Relevance Feedback Strategies (cont.)

- 1. Recall-precision figures relative to the residual collection
 - The residual collection is the set of all docs minus the set of feedback docs provided by the user
 - Evaluate the retrieval performance of the modified query $\overrightarrow{q_m}$ considering only the residual collection
 - The recall-precision figures for $\overrightarrow{q}_{\underline{m}}$ tend to be lower than the figures for the original query \overrightarrow{q}
 - It's OK! If we just want to compare the performance of different relevance feedback strategies

Evaluation of Relevance Feedback Strategies (cont.)

- 2. Or alternatively, perform a comparative evaluation of \vec{q} and \vec{q}_m on another collection
- 3. Or, the best evaluation of the utility of relevance feedback is to do user studies of its effectiveness in terms of how many documents a user find in a certain amount of time

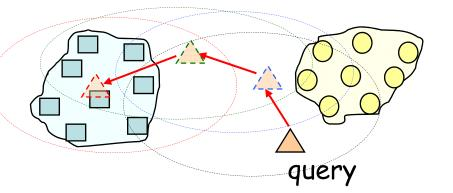
Automatic Local/Global Analysis

- Remember that in user relevance feedback cycles
 - Top ranked docs separated into two classes
 - Relevant docs
 - Non-relevant docs
 - Terms in known relevant docs help describe a larger cluster of relevant docs
 - From a "clustering" perspective

Attar and Fraenkel 1977

 Description of larger cluster of relevant docs is built iteratively with assistance from the user

relevant docs



irrelevant docs

Automatic Local/Global Analysis (cont.)

- Alternative approach: automatically obtain the description for a large cluster of relevant docs
 - Identify terms which are related to the query terms
 - Synonyms
 - Stemming variations
 - Terms are close each other in context

```
陳水扁 總統 李登輝 總統府 秘書長 陳師孟 一邊一國… 連戰 宋楚瑜 國民黨 一個中國 …
```

Automatic Local/Global Analysis (cont.)

- Two strategies
 - Global analysis
 - All docs in collection are used to determine a global thesaurus-like structure for QE
 - Local analysis
 - Similar to relevance feedback but without user interference
 - Docs retrieved at query time are used to determine terms for QE
 - · Local clustering, local context analysis

QE through Local Clustering

- QE through Clustering
 - Build global structures such as association matrices to quantify term correlations
 - Use the correlated terms for QE
 - But not always effective in general collections

```
陳水扁 總統 呂秀蓮 綠色矽島 勇哥 吳淑珍 … 陳水扁 視察 阿里山 小火車
```

- QE through Local Clustering
 - Operate solely on the docs retrieved for the query
 - Not suitable for Web search: time consuming
 - Suitable for intranets
 - Especially, as the assistance for search information in specialized doc collections like medical (patent) doc collections

QE through Local Clustering (cont.)

- Definition (Terminology)
 - Stem
 - *V*(*s*): a non-empty subset of words which are grammatical variants of each other
 - E.g. {polish, polishing, polished}
 - A canonical form s of V(s) is called a **stem**
 - -e.g., s= polish
 - For a given query
 - Local doc set D_i: the set of documents retrieved
 - local vocabulary V_l : the set of all distinct words (stems) in the local document set
 - S_{l} the set of all distinct stem derived from V_{l}

Association clusters

Consider the co-occurrence of stems (terms) inside docs

· Metric Clusters

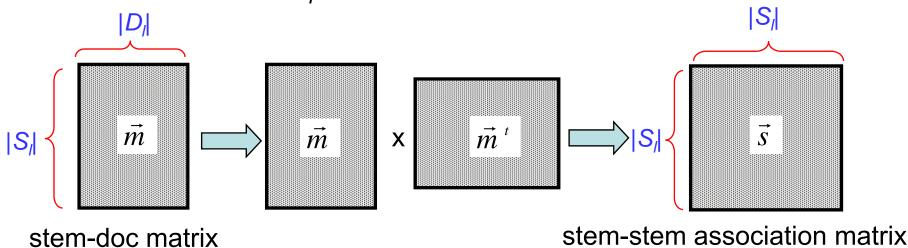
Consider the distance between two terms in a doc

Scalar Clusters

- Consider the neighborhoods of two terms
 - Do they have similar neighborhoods?

Association clusters

- Based on the co-occurrence of stems (terms) inside docs
 - Assumption: stems co-occurring frequently inside docs have a synonymity association
- An association matrix with $|S_i|$ rows and $|D_i|$ columns
 - Each entry $f_{s_i,j}$ the frequency of a stem s_i in a doc d_j



Association clusters

 Each entry in the stem-stem association matrix stands for the correlation factor between two stems

$$c_{u,v} = \sum_{d_{j} \in D_{l}} f_{s_{u,j}} \times f_{s_{v,j}}$$

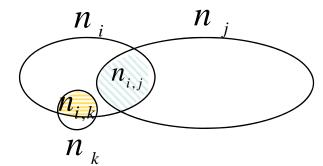
- The unnormalized form

$$s_{u,v} = c_{u,v}$$

- Prefer terms with high frequency
- The normalized form (ranged from 0 to 1)

$$S_{u,v} = \frac{C_{u,v}}{C_{u,u} + C_{v,v} - C_{u,v}}$$

Prefer terms with low frequency



Tanimoto coefficient

Association clusters

- The u-th row in the association matrix stands all the associations for the stem s_{ij}
- A local association cluster $S_{\nu}(m)$
 - Defined as a set of stems s_v ($v \neq u$) with their respective values $s_{u,v}$ being the top m ones in the u-th row of the association matrix
- Given a query, only the association clusters of query terms are calculated
 - The stems (terms) belong to the association clusters are selected and added the query formulation

Association clusters

- Other measures for term association
 - Dice coefficient

$$s_{u,v} = \frac{2 \times c_{u,v}}{c_{u,u} + c_{v,v}}$$

Mutual information

$$s_{u,v} = MI(k_u, k_v) = \log \frac{P(k_u, k_v)}{P(k_u)P(k_v)} = \log \frac{\frac{n_{u,v}}{N}}{\frac{n_u}{N} \times \frac{n_v}{N}}$$

Metric Clusters

- Key idea
 - Association clusters are simply based on the frequency of co-occurrence of pairs of terms in documents and do not take into account where the terms occur in a document
 - Two terms occurring in the same sentence seem more correlated than two terms occurring far apart in a document
 - It would be worthwhile to factor in the distance between two terms in the computation of their correlation factor

Metric Clusters

 Take into consideration the distance between two terms in a doc while computing their correlation factor

$$c_{u,v} = \sum_{d_{j} \in D_{l}} \sum_{n} \sum_{m} \frac{1}{r(k_{u}(n, j), k_{v}(n, j))}$$

The *n*-th occurrence of term k_v in doc j
r(.) is a function computing the distance (in terms of the number of words) between k_u and k_v

- The entry of **local stem-stem metric correlation** matrix \vec{s} can be expressed as
 - The unnormalized form $s_{u,v} = c_{u,v}$

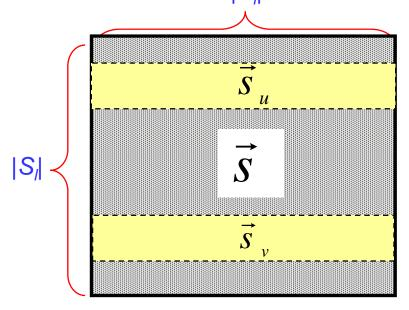
The normalized form

$$s_{u,v} = \frac{c_{u,v}}{\text{total number of } [k_u, k_v] \text{ pairs considered}}$$

The local association clusters of stems can be similarly defined

Scalar Clusters

- Idea: two stems (terms) with similar neighborhoods have some synonymity relationship
- Derive the synonymity relationship between two stems by comparing the sets $S_u(m)$ and $S_v(m)$



$$S_{u,v} = \frac{\vec{S}_{u} \cdot \vec{S}_{v}}{|\vec{S}_{u}| \times |\vec{S}_{u}|}$$

Use Cosine measure to derive a new scalar association matrix

QE with Neighbor Terms

- Terms that belong to clusters associated to the query terms can be used to expand the original query
- Such terms are called neighbors of the query terms and are characterized as follows
- A term k_V that belongs to a cluster C_U(n), associated with another term k_U, is said to be a neighbor of k_U
- Often, neighbor terms represent distinct keywords that are correlated by the current query context

QE with Neighbor Terms (cont.)

- Consider the problem of expanding a given user query q with neighbor terms
- One possibility is to expand the query as follows
- For each term $ku \in q$, select m neighbor terms from the cluster Cu(n) and add them to the query
- This can be expressed as follows:

$$q_m = q \cup \{k_v | k_v \in C_u(n), k_u \in q\}$$

 Hopefully, the additional neighbor terms k_V will retrieve new relevant documents

QE with Neighbor Terms (cont.)

- The set Cu(n) might be composed of terms obtained using correlation factors normalized and un-normalized
- Query expansion is important because it tends to improve recall
- However, the larger number of documents to rank also tends to lower precision
- Thus, query expansion needs to be exercised with great care and fine tuned for the collection at hand

Local Context Analysis

Local Analysis

Calculation of term correlations at query time

- Based on the set of docs retrieved for the original query
- Based on term (stem) correlation inside docs
- Terms are neighbors of each query terms are used to expand the query
- Global Analysis

Pre-calculation of term correlations

- Based on the whole doc collection
- The thesaurus for term relationships are built by considering small contexts (e.g. passages) and phrase structures instead of the context of the whole doc
- Terms closest to the whole query are selected for query expansion

Local context analysis combines features from both

Local Context Analysis (cont.)

Xu and Croft 1996

- Operations of local context analysis
 - Document concepts: Noun groups (named concept here) from retrieved docs as the units for QE instead of single keywords
 - Concepts selected from the top ranked passages (instead of docs) based on their co-occurrence with the whole set of query terms (no stemming)

QE through Local Context Analysis

- The operations can be further described in three steps
 - Retrieve the top n ranked passages using the original query (a doc is segmented into several passages)
 - For each concept c in the top ranked passages, the similarity sim(q,c) between the whole query q and the concept c is computed using a variant of tf-idf ranking
 - The top m ranked concepts are added to the original query q and appropriately weighted, e.g.
 - Each concept is assigned a weight 1-0.9x i/m (i: the position in rank)
 - Original query terms are stressed by a weight of 2

QE through Local Context Analysis (cont.)

The similarity between a concept and a query

$$sim (q, c) = \prod_{k_i \in q} \left(\delta + \frac{\log (f(c, k_i) \times idf_c)}{\log n} \right)_{infrequent terms}^{idf_i}$$

Set to 0.1 to avoid zero

$$f(c, k_i) = \sum_{j=1}^{n} pf_{i,j} \times pf_{c,j}$$
 passages considered

the no. of top ranked

$$idf_c = \max\left(1, \frac{\log_{10} N/np_c}{5}\right)$$
 in the collection

the no. of passages

Frequency of the concept c in passage j

$$idf_i = \max\left(1, \frac{\log_{10} N/np_i}{5}\right)$$
 the no. of passages containing concept c

QE based on a Similarity Thesaurus

Qiu and Frei 1993

- Belongs to Global Analysis
- How to construct the similarity thesaurus
 - Term to term relationships rather than term co-occurrences are considered
- How to select term for query expansion
 - Terms for query expansion are selected based on their similarity to the whole query rather the similarities to individual terms

N_doc

 $\vec{k}_{u} = (w_{u,1}, w_{u,2}, ..., w_{u,N})$ $\vec{k}_{v} = (w_{v,1}, w_{v,2}, ..., w_{v,N})$

Docs are interpreted as indexing elements here

- Doc frequency within the term vector
- •Inverse term frequency

term-doc matrix

IR - Berlin Chen 56

- Definition
 - $-f_{u,j}$: the frequency of term k_u in document d_j
 - $-t_{j}$: the number of distinct index terms in document d_{j}
 - Inverse term frequency (ITF)

$$ITF_{j} = \log\left(\frac{t}{t_{j}}\right)$$
 (doc containing more distinct terms is less important)

The weight associated with each entry in the term-doc matrix

$$w_{u,j} = \frac{\left(0.5 + 0.5 \frac{f_{u,j}}{\max_{g} f_{u,g}}\right) \times \mathit{ITF}_{j}}{\sqrt{\sum_{l=1}^{N} \left[\left(0.5 + 0.5 \frac{f_{u,l}}{\max_{g} f_{u,g}}\right) \times \mathit{ITF}_{l}\right]^{2}}} \text{ Let term vector have a unit norm the doc } d_{j} \text{ to a term } k_{u}$$

• The relationship between two terms k_u and k_v

$$c_{u,v} = \vec{k}_u \cdot \vec{k}_v = \sum_{\forall d_j} w_{u,j} \times w_{v,j}$$
 is just a cosine measure? ranged from 0 to 1

- The vector representations are normalized
- The computation is computationally expensive
 - There may be several hundred thousands of docs

Concept-based QE

- Steps for QE based on a similarity thesaurus
 - 1. Represent the query in the term-concept space

$$\vec{q} = \sum_{k_u \in q} w_{u,q} \times \vec{k}_u$$

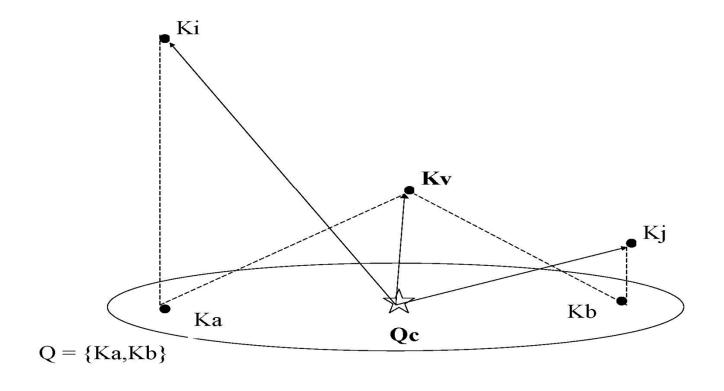
2.Based on the global thesaurus, compute a similarity between the each term k_{ν} and the whole query q

$$sim(q, k_v) = \left(\sum_{k_u \in q} w_{u,q} \times \vec{k}_u\right) \cdot \vec{k}_v = \sum_{k_u \in q} w_{u,q} \times c_{u,v}$$

- 3. Expand the query with the top r ranked terms according to $sim(q,k_v)$
 - The weight assigned to the expansion term

$$w_{v,q'} = \frac{sim(q,k_v)}{\sum_{k_u \in q} w_{u,q}} = \frac{\sum_{k_u \in q} w_{u,q} \times c_{u,v}}{\sum_{k_u \in q} w_{u,q}}$$
 ranged from 0 to 1?

• The term k_{ν} selected for query expansion might be quite close to the whole query while its distances to individual query terms are larger



- The similarity between query and doc measured in the term-concept space
 - Doc is first represented in the term-concept space

$$\vec{d}_{j} = \sum_{k_{v} \in d_{j}} w_{v,j} \times \vec{k}_{v}$$

Similarity measure

$$sim \left(q, d_{j}\right) \propto \sum_{k_{v} \in d_{j}} \sum_{k_{u} \in q} w_{v,j} \times w_{u,q} \times c_{u,v}$$

- · Analogous to the formula for query-doc similarity in the generalized vector space model
 - Differences
 - » Weight computation
 - » Only the top r ranked terms are used here IR-Berlin Chen 61

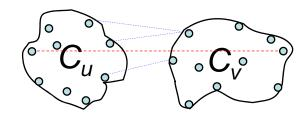
QE based on a Statistical Thesaurus

- Belongs to Global Analysis
- Global thesaurus is composed of classes which group correlated terms in the context of the whole collection
- Such correlated terms can then be used to expand the original user query
 - The terms selected must be low frequency terms
 - With high discrimination values

- However, it is difficult to cluster low frequency terms
 - To circumvent this problem, we cluster docs into classes instead and use the low frequency terms in these docs to define our thesaurus classes
 - This algorithm must produce small and tight clusters
 - Depend on the cluster algorithm

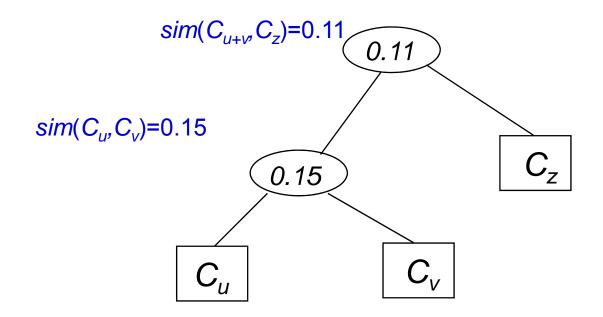
Complete Link Algorithm

- Place each doc in a distinct cluster
- Compute the similarity between all pairs of clusters
- Determine the pair of clusters $[C_u, C_v]$ with the highest inter-cluster similarity (using the cosine formula)
- Merge the clusters C_{μ} and C_{ν}
- Verify a stop criterion. If this criterion is not met then go back to step 2
- Return a hierarchy of clusters
- Similarity between two clusters is defined as
 - The minimum of similarities between all pairs of inter-cluster docs



Cosine formula of the vector model is used

Example: hierarchy of three clusters



- Higher level clusters represent a looser grouping
 - Similarities decrease as moving up in the hierarchy

- Given the doc cluster hierarchy for the whole collection, the terms that compose each class of the global thesaurus are selected as follows
 - Three parameters obtained from the user
 - TC: Threshold class
 - NDC: Number of docs in class
 - *MIDF*: Minimum inverse doc frequency

- Use the parameter TC as threshold value for determining the doc clusters that will be used to generate thesaurus classes
 - It has to be surpassed by $sim(C_u, C_v)$ if the docs in the clusters C_u and C_v are to be selected as sources of terms for a thesaurus class
- Use the parameter NDC as a limit on the size of clusters (number of docs) to be considered
 - A low value of NDC might restrict the selection to the smaller clusters

- Consider the set of docs in each doc cluster preselected above
 - Only the lower frequency terms are used as sources of terms for the thesaurus classes
 - The parameter MIDF defines the minimum value of inverse doc frequency for any term which is selected to participate in a thesaurus class
- Given the thesaurus classes have been built, they can be to query expansion

Example

idf C = 0.12

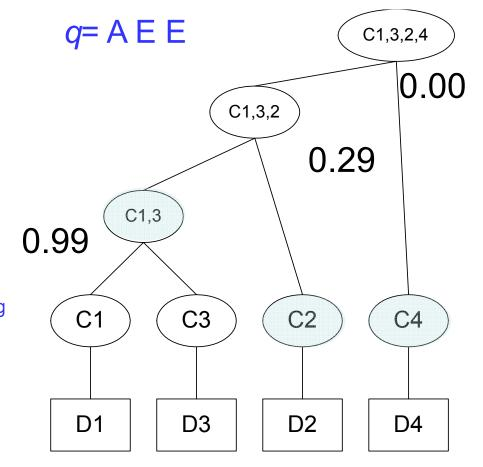
idf D = 0.12

idf E = 0.60

Doc1 = D, D, A, B, C, A, B, C
Doc2 = E, C, E, A, A, D
Doc3 = D, C, B, B, D, A, B, C, A
Doc4 = A

$$sim(1,3) = 0.99$$

 $sim(1,2) = 0.40$
 $sim(2,3) = 0.29$
 $sim(4,1) = 0.00$
 $sim(4,2) = 0.00$
 $sim(4,3) = 0.00$
idf A = 0.0
idf B = 0.3



•
$$TC = 0.90 \ NDC = 2.00 \ MIDF = 0.2$$

$$q'=ABEE$$

Problems

- Initialization of parameters TC, NDC and MIDF
- TC depends on the collection
- Inspection of the cluster hierarchy is almost always necessary for assisting with the setting of TC
- A high value of TC might yield classes with too few terms
 - While a low value of TC yields too few classes

Explicit Feedback Through Clicks

- Web search engine users not only inspect the answers to their queries, they also click on them
- The clicks reflect preferences for particular answers in the context of a given query
- They can be collected in large numbers without interfering with the user actions
- The immediate question is whether they also reflect relevance judgments on the answers
- Under certain restrictions, the answer is affirmative as we now discuss

Eye Tracking

- Clickthrough data provides limited information on the user behavior
- One approach to complement information on user behavior is to use eye tracking devices
 - Such commercially available devices can be used to determine the area of the screen the user is focused in
 - The approach allows correctly detecting the area of the screen of interest to the user in 60-90% of the cases
 - Further, the cases for which the method does not work can be determined

Eye Tracking (cont.)

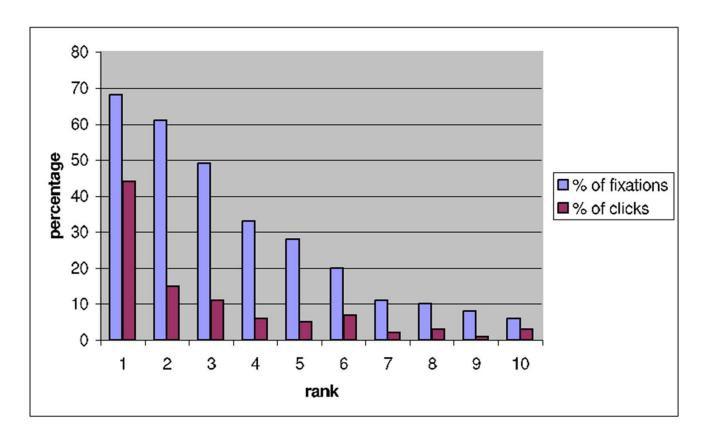
- Eye movements can be classified in four types: fixations, saccades, pupil dilation, and scan paths
 - Fixations are a gaze at a particular area of the screen lasting for 200-300 milliseconds
 - This time interval is large enough to allow effective brain capture and interpretation of the image displayed
 - Fixations are the ocular activity normally associated with visual information acquisition and processing
 - That is, fixations are key to interpreting user behavior

User Behavior

- Eye tracking experiments have shown that users scan the query results from top to bottom
- The users inspect the first and second results right away, within the second or third fixation
- Further, they tend to scan the top 5 or top 6 answers thoroughly, before scrolling down to see other answers

User Behavior (cont.)

 Percentage of times each one of the top results was viewed and clicked on by a user, for 10 test tasks and 29 subjects (Joachims et al.)



User Behavior (cont.)

- We notice that the users inspect the top 2 answers almost equally, but they click three times more in the first
- This might be indicative of a user bias towards the search engine
 - That is, that the users tend to trust the search engine in recommending a top result that is relevant

User Behavior (cont.)

- This can be better understood by presenting test subjects with two distinct result sets:
 - The normal ranking returned by the search engine
 - And, a modified ranking in which the top 2 results have their positions swapped
- Analysis suggests that the user displays a trust bias in the search engine that favors the top result
 - That is, the position of the result has great influence on the user's decision to click on it

Clicks as a Metric of Preferences

- Thus, it is clear that interpreting clicks as a direct indicative of relevance is not the best approach
- More promising is to interpret clicks as a metric of user preferences
 - For instance, a user can look at a result and decide to skip it to click on a result that appears lower
 - In this case, we say that the user prefers the result clicked on to the result shown upper in the ranking
 - This type of preference relation takes into account:
 - The results clicked on by the user
 - The results that were inspected and not clicked on
- More discussion on this issue is given in Ch. 11

Trends and Research Issues (1/3)

Visual display

- Graphical interfaces (2D or 3D) for relevance feedback

• Quickly identify (by visual inspection) relationships among doc

in the answer set

Allow users to visually explore the document space!

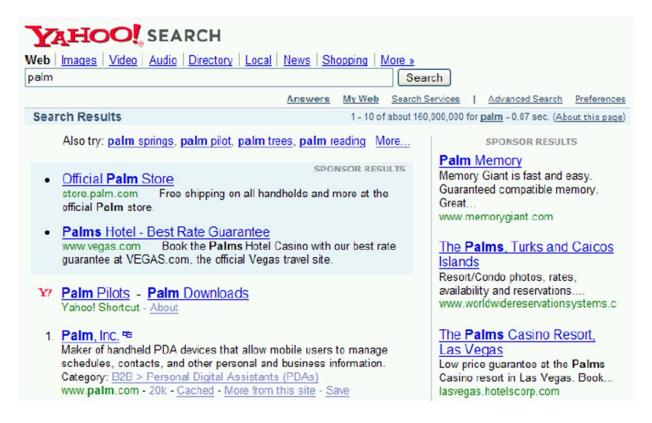


Lee and Chen, "Spoken document understanding and organization," *IEEE Signal Processing Magazine* 22 (5), Sept. 2005

- Utilization of local and global analysis techniques to the Web environments
 - How to alleviate the computational burden imposed on the search engine?
 IR – Berlin Chen 79

Trends and Research Issues (2/3)

 Yahoo! uses manually built hierarchy of concepts to assist the user with forming the query



▶ Figure 9.6 An example of query expansion in the interace of the Yahoo! web search engine in 2006. The expanded query suggestions appear just below the "Search Results" bar.

Trends and Research Issues (3/3)

- Building relationships between named entities
 - Renlifang (人立方) of msra

