Continuous Random Variables: Basics



Berlin Chen Department of Computer Science & Information Engineering National Taiwan Normal University

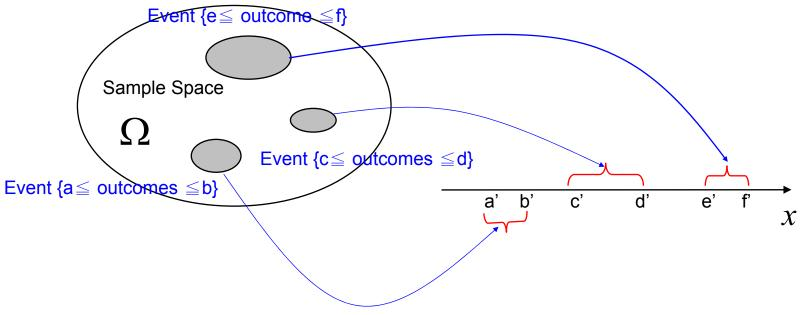


Reference:

- D. P. Bertsekas, J. N. Tsitsiklis, Introduction to Probability, Sections 3.1-3.3

Continuous Random Variables

- Random variables with a continuous range of possible values are quite common
 - The velocity of a vehicle
 - The temperature of a day
 - The blood pressure of a person
 - etc.



Probability Density Functions (1/2)

A random variable X is called continuous if its probability law can be described in terms of a nonnegative function f_X (f_X ≥ 0), called the probability density function (PDF) of X, which satisfies

$$\mathbf{P}(X \in B) = \int_B f_X \, dx$$

for every subset *B* of the real line.

- The probability that the value of X falls within an interval is

$$\mathbf{P}(a \le X \le b) = \int_a^b f_X \, dx$$

Probability Density Functions (2/2)

- Notice that
 - For any single value a, we have $\mathbf{P}(X = a) = \int_{a}^{a} f_{X}(x) dx = 0$
 - Including or excluding the endpoints of an interval has no effect on its probability

$$\mathbf{P}(a \le X \le b) = \mathbf{P}(a < X \le b) = \mathbf{P}(a \le X < b) = \mathbf{P}(a < X < b)$$

Normalization probability

$$\int_{-\infty}^{\infty} f_X \, dx = \mathbf{P}\left(-\infty < X < \infty\right) = 1$$

Interpretation of the PDF

• For an interval $[x, x + \delta]$ with very small length δ , we have

$$P([x, x + \delta]) = \int_{x}^{x+\delta} f_{X}(t) dt \approx f_{X}(t) \cdot \delta$$

– Therefore, $f_X(x)$ can be viewed as the "probability mass per unit length" near x

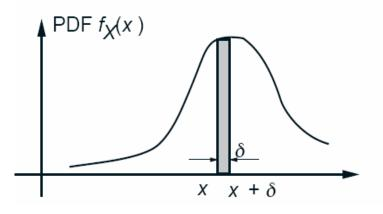


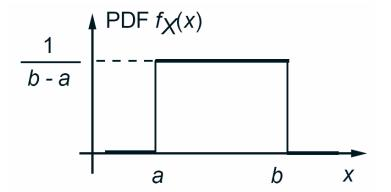
Figure 3.2: Interpretation of the PDF $f_X(x)$ as "probability mass per unit length" around x. If δ is very small, the probability that X takes value in the interval $[x, x + \delta]$ is the shaded area in the figure, which is approximately equal to $f_X(x) \cdot \delta$.

• $f_X(x)$ is not the probability of any particular event, it is also not restricted to be less than or equal to one

Continuous Uniform Random Variable

A random variable X that takes values in an interval [a, b], and all subintervals of the same length are equally likely (X is uniform or uniformly distributed)

$$f_X(x) = \begin{cases} \frac{1}{b-a}, & \text{if } a \le x \le b \\ 0, & \text{otherwise} \end{cases}$$



Normalization property

$$\int_{-\infty}^{\infty} f_X(x) dx = \int_a^b \frac{1}{b-a} dx = 1$$

Random Variable with **Piecewise Constant** PDF

• **Example 3.2.** Alvin's driving time to work is between 15 and 20 minutes if the day is sunny, and between 20 and 25 minutes if the day is rainy, with all times being equally likely in each case. Assume that a day is sunny with probability 2/3 and rainy with probability 1/3. What is the PDF of the driving time, viewed as a random variable *X*?

$$f_{X}(x) = \begin{cases} c_{1}, & \text{if } 15 \leq x \leq 20, \\ c_{2}, & \text{if } 20 \leq x \leq 25, \\ 0, & \text{otherwise.} \end{cases}$$

$$P(\text{sunny day}) = \frac{2}{3} = \int_{15}^{20} f_{X}(x) dx = \int_{15}^{20} c_{1} dx = 5c_{1}$$

$$P(\text{rainy day}) = \frac{1}{3} = \int_{20}^{25} f_{X}(x) dx = \int_{15}^{20} c_{2} dx = 5c_{2}$$

$$\therefore c_{1} = \frac{2}{15}, c_{1} = \frac{1}{15}$$

Exponential Random Variable

• An **exponential** random variable X has a PDF of the form

 $-\lambda$ is a positive parameter characterizing the PDF

Normalization Property

$$\int_{-\infty}^{\infty} f_X(x) dx = \int_0^{\infty} \lambda e^{-\lambda x} dx = -e^{-\lambda x} \Big|_0^{\infty} = 1$$

The probability that X exceeds a certain value decreases exponentially

$$\mathbf{P}(X \ge a) = \int_{a}^{\infty} \lambda e^{-\lambda x} dx = e^{-\lambda a}$$

Normal (or Gaussian) Random Variable

 A continuous random variable X is said to be normal (or Gaussian) if it has a PDF of the form

$$f_X(x) = \frac{1}{\sqrt{2\pi\sigma}} e^{-\frac{(x-\mu)^2}{2\sigma^2}}, \quad -\infty \le x \le \infty$$
 bell shape Normal PDF $f_X(x)$

- Where the parameters μ and σ^2 are respectively its mean and variance (to be shown latter on !)
- Normalization Property

$$\int_{-\infty}^{\infty} \frac{1}{\sqrt{2\pi\sigma}} e^{-\frac{(x-\mu)^2}{2\sigma^2}} dx = 1$$
 (?? See the end of chapter problems)

Normality is Preserved by Linear Transformations

• If X is a normal random variable with mean μ and variance σ^2 , and if a ($a \neq 0$) and b are scalars, then the random variable

$$Y = aX + b$$

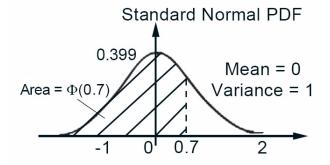
is also normal with mean and variance

$$\mathbf{E}[Y] = a\mu + b$$
$$\operatorname{var}(Y) = a^2 \sigma^2$$

Standard Normal Random Variable

• A normal random variable Y with zero mean $\mu = 0$ and unit variance $\sigma^2 = 1$ is said to be a **standard normal**

$$f_Y(y) = \frac{1}{\sqrt{2\pi}} e^{-\frac{y^2}{2}}, \quad -\infty \le y \le \infty$$



Normalization Property

$$\int_{-\infty}^{\infty} \frac{1}{\sqrt{2\pi}} e^{-\frac{y^2}{2}} dy = 1$$

• The standard normal is symmetric around y = 0

The PDF of a Random Variable Can be Arbitrarily Large

• Example 3.3. A PDF can be arbitrarily large. Consider a random variable X with PDF

$$f_X(x) = \begin{cases} \frac{1}{2\sqrt{x}}, & \text{if } 0 < x \le 1, \\ 0, & \text{otherwise,} \end{cases}$$

– The PDF value becomes infinite large as X approaches zero

Normalization Property

$$\int_0^1 f_X(x) dx = \int_0^1 \frac{1}{2\sqrt{x}} dx = \sqrt{x} \Big|_0^1 = 1$$

Expectation of a Continuous Random Variable (1/2)

- Let X be a continuous random variable with PDF f_X
 - The expectation of X is defined by

$$\mathbf{E}\left[X\right] = \int_{-\infty}^{\infty} x \cdot f_X(x) dx$$

– The expectation of a function g(X) has the form

$$\mathbf{E}\left[g\left(X\right)\right] = \int_{-\infty}^{\infty} g\left(x\right) \cdot f_{X}\left(x\right) dx$$

(**??** See the end of chapter problems)

– The variance of X is defined by

$$\operatorname{var}(X) = \mathbf{E}\left[(X - \mathbf{E}[X])^2\right] = \int_{-\infty}^{\infty} (X - \mathbf{E}[X])^2 \cdot f_X(x) dx$$

• We also have

$$\operatorname{var}(X) = \mathbf{E}[X^2] - (\mathbf{E}[X])^2 \ge 0$$

Expectation of a Continuous Random Variable (2/2)

• If Y = aX + b, where *a* and *b* are given scalars, then

$$\mathbf{E}[Y] = a\mathbf{E}[X] + b,$$

$$\operatorname{var}(Y) = a^2 \operatorname{var}(X)$$

Illustrative Examples (1/3)

• Mean and Variance of the **Uniform** Random Variable *X*

$$f_X(x) = \begin{cases} \frac{1}{b-a}, & \text{if } a \le x \le b\\ 0, & \text{otherwise} \end{cases}$$

$$\mathbf{E}[X] = \int_{a}^{b} x f_{X}(x) dx = \int_{a}^{b} x \frac{1}{b-a} dx \qquad \mathbf{E}[X^{2}] = \int_{a}^{b} x^{2} f_{X}(x) dx = \frac{1}{b-a} \cdot \frac{1}{2} x^{2} \Big|_{a}^{b} \qquad = \frac{1}{b-a} \cdot \frac{1}{3} x^{3} \Big|_{a}^{b} = \frac{b+a}{2} \qquad = \frac{b^{2} + ab + a^{2}}{3}$$

∴ var
$$(X) = \mathbf{E} [X^2] - (\mathbf{E} [X])^2 = \frac{b^2 + ab + a^2}{3} - (\frac{b+a}{2})^2$$

= $\frac{(b-a)^2}{12}$

Illustrative Examples (2/3)

• Mean and Variance of the **Exponential** Random Variable X

$$f_{X}(x) = \begin{cases} \lambda e^{-\lambda x}, & \text{if } x \ge 0, \\ 0, & \text{otherwise,} \end{cases}$$

$$\mathbf{E}[X] = \int_{0}^{\infty} x f_{X}(x) dx = \int_{0}^{\infty} x \lambda e^{-\lambda x} dx$$

$$= -x e^{-\lambda x} \Big|_{0}^{\infty} + \int_{0}^{\infty} e^{-\lambda x} dx \qquad \left(\because \frac{d(-x e^{-\lambda x})}{dx} = \lambda x e^{-\lambda x} - e^{-\lambda x} \right) \right)$$

$$= 0 - \frac{1}{\lambda} e^{-\lambda x} \Big|_{0}^{\infty} = \frac{1}{\lambda}$$

$$\mathbf{E}[X^{2}] = \int_{0}^{\infty} x^{2} \lambda e^{-\lambda x} dx$$

$$= \left(-x^{2} e^{-\lambda x} \Big|_{0}^{\infty} \right) + \left(\int_{0}^{\infty} 2x e^{-\lambda x} dx \right) \qquad \left(\because \frac{d(-x^{2} e^{-\lambda x})}{dx} = x^{2} \lambda e^{-\lambda x} - 2x e^{-\lambda x} \right) \right)$$

$$= 0 + \frac{1}{\lambda} \left(\int_{0}^{\infty} 2x \lambda e^{-\lambda x} dx \right)$$

$$= \frac{1}{\lambda} \left(\int_{0}^{\infty} 2x \lambda e^{-\lambda x} dx \right)$$

$$= \frac{1}{\lambda} \left(\int_{0}^{\infty} 2x \lambda e^{-\lambda x} dx \right)$$

$$= \frac{1}{\lambda} \left(\int_{0}^{\infty} 2x \lambda e^{-\lambda x} dx \right)$$

$$= \frac{1}{\lambda} \left(\int_{0}^{\infty} 2x \lambda e^{-\lambda x} dx \right)$$

$$= \frac{1}{\lambda} \left(\int_{0}^{\infty} 2x \lambda e^{-\lambda x} dx \right)$$

$$= \frac{1}{\lambda} \left(\int_{0}^{\infty} 2x \lambda e^{-\lambda x} dx \right)$$

$$= \frac{1}{\lambda} \left(\int_{0}^{\infty} 2x \lambda e^{-\lambda x} dx \right)$$

$$= \frac{1}{\lambda} \left(\int_{0}^{\infty} 2x \lambda e^{-\lambda x} dx \right)$$

$$= \frac{1}{\lambda} \left(\int_{0}^{\infty} 2x \lambda e^{-\lambda x} dx \right)$$

$$= \frac{1}{\lambda} \left(\int_{0}^{\infty} 2x \lambda e^{-\lambda x} dx \right)$$

$$= \frac{1}{\lambda} \left(\int_{0}^{\infty} 2x \lambda e^{-\lambda x} dx \right)$$

$$= \frac{1}{\lambda} \left(\int_{0}^{\infty} 2x \lambda e^{-\lambda x} dx \right)$$

$$= \frac{1}{\lambda} \left(\int_{0}^{\infty} 2x \lambda e^{-\lambda x} dx \right)$$

$$= \frac{1}{\lambda} \left(\int_{0}^{\infty} 2x \lambda e^{-\lambda x} dx \right)$$

Illustrative Examples (3/3)

Mean and Variance of the **Normal** Random Variable X $f_X(x) = \frac{1}{\sqrt{2\pi\sigma}} e^{-\frac{(x-\mu)^2}{2\sigma^2}}, \quad -\infty \le x \le \infty$ Let $Y = \frac{X - \mu}{\sigma} \Rightarrow f_Y(y) = \frac{1}{\sqrt{2\pi}} e^{-\frac{y^2}{2}}, -\infty \le y \le \infty$ $\mathbf{E}[Y] = \int_{-\infty}^{\infty} y \frac{1}{\sqrt{2\pi}} e^{-\frac{y^2}{2}} dy = -\frac{1}{\sqrt{2\pi}} e^{-\frac{y^2}{2}} \Big|_{-\infty}^{\infty} = 0$ $\Rightarrow \mathbf{E}[X] = \sigma \mathbf{E}[Y] + \mu = 0 + \mu = \mu$ $\operatorname{var}(Y) = \int_{-\infty}^{\infty} (y - \mathbf{E}[Y])^2 \frac{1}{\sqrt{2\pi}} e^{-\frac{y^2}{2}} dy$ $=\frac{1}{\sqrt{2\pi}}\int_{-\infty}^{\infty}y^{2}e^{-\frac{y^{2}}{2}}dy = \left|\frac{1}{\sqrt{2\pi}}\cdot-ye^{-\frac{y^{2}}{2}}\right|_{\infty}^{\infty}\left|+\left|\frac{1}{\sqrt{2\pi}}\int_{-\infty}^{\infty}e^{-\frac{y^{2}}{2}}dy\right| \qquad \left|\frac{d\left(-ye^{-\frac{y}{2}}\right)}{\frac{dy}{2}}\right| = y^{2}e^{-\frac{y^{2}}{2}}-e^{-\frac{y^{2}}{2}}\right|$ = 0 + 1=1 \therefore var $(X) = \sigma^2$ var $(Y) = \sigma^2$

Cumulative Distribution Functions

The cumulative distribution function (CDF) of a random variable *X* is denoted by *F_X(x)* and provides the probability **P**(*X* ≤ *x*)

$$F_X(x) = \mathbf{P}(X \le x) = \begin{cases} \sum_{k \le x} p_X(k), & \text{if } X \text{ is discrete} \\ \int_{-\infty}^x f_X(t) dt, & \text{if } X \text{ is continuous} \end{cases}$$

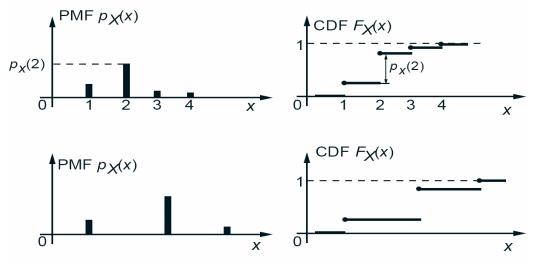
- The CDF $F_X(x)$ accumulates probability up to x
- The CDF $F_X(x)$ provides a unified way to describe all kinds of random variables mathematically

Properties of a CDF (1/3)

• The CDF $F_X(x)$ is monotonically non-decreasing

if
$$x_i \le x_j$$
, then $F_X(x_i) \le F_X(x_j)$

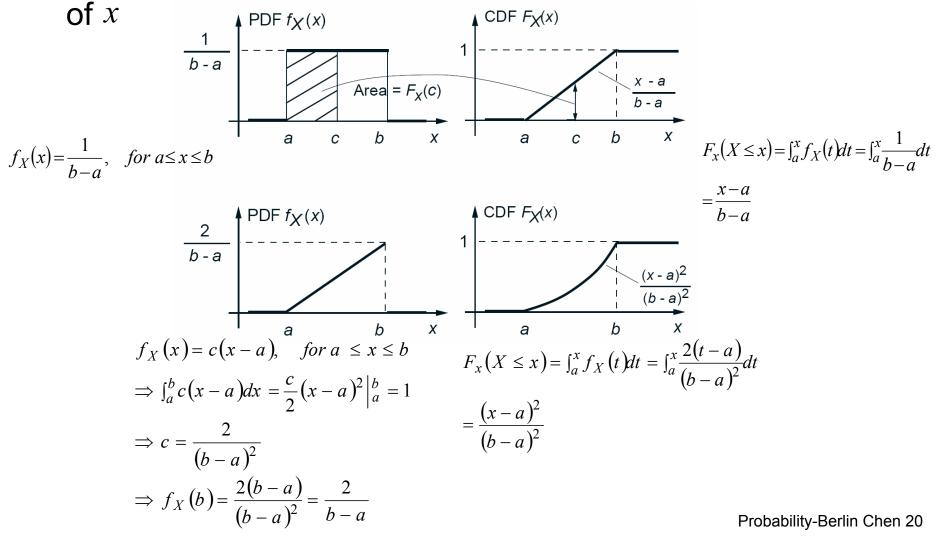
- The CDF $F_X(x)$ tends to 0 as $x \to -\infty$, and to 1 as $x \to \infty$
- If X is discrete, then $F_X(x)$ is a piecewise constant function of x



Probability-Berlin Chen 19

Properties of a CDF (2/3)

• If *X* is continuous, then $F_X(x)$ is a continuous function



Properties of a CDF (3/3)

 If X is discrete and takes integer values, the PMF and the CDF can be obtained from each other by summing or differencing

$$F_X(k) = \mathbf{P}(X \le k) = \sum_{i=-\infty}^k p_X(i),$$

$$p_X(k) = \mathbf{P}(X \le k) - \mathbf{P}(X \le k-1) = F_X(k) - F_X(k-1)$$

• If *X* is continuous, the PDF and the CDF can be obtained from each other by integration or differentiation

$$F_X(x) = \mathbf{P}(X \le x) = \int_{-\infty}^x f_X(t) dt,$$
$$p_X(x) = \frac{dF_X(x)}{dx}$$

- The second equality is valid for those x for which the CDF has a derivative (e.g., the piecewise constant random variable)

An Illustrative Example (1/2)

• Example 3.6. The Maximum of Several Random Variables. You are allowed to take a certain test three times, and your final score will be the maximum of the test scores. Thus,

$$X = \max\left\{X_1, X_2, X_3\right\}$$

where X_1, X_2, X_3 are the three test scores and X is the final score

- Assume that your score in each test takes one of the values from 1 to 10 with equal probability 1/10, independently of the scores in other tests.
- What is the PMF P_X of the final score?

Trick: compute first the CDF and then the PMF!

An Illustrative Example (2/2)

$$\therefore F_X(k) = \mathbf{P}(X \le k)$$

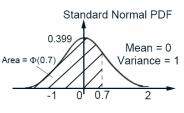
= $\mathbf{P}(X_1 \le k, X_2 \le k, X_3 \le k)$
= $\mathbf{P}(X_1 \le k)\mathbf{P}(X_2 \le k)\mathbf{P}(X_3 \le k)$
= $\left(\frac{k}{10}\right)^3$

$$\therefore p_X(k) = \mathbf{P}(X \le k) - \mathbf{P}(X \le k-1) = \left(\frac{k}{10}\right)^s - \left(\frac{k-1}{10}\right)^s$$

CDF of the Standard Normal

• The CDF of the standard normal *Y*, denoted as $\Phi(y)$, is recorded in a table and is a very useful tool for calculating various probabilities, including normal variables

$$\Phi(y) = \mathbf{P}(Y \le y) = \mathbf{P}(Y < y) = \int_{-\infty}^{y} \frac{1}{\sqrt{2\pi}} e^{-t^2/2} dt$$



- Standard Normal CDF
- The table only provides the value of $\Phi(y)$ for $y \ge 0$
- Because the symmetry of the PDF, the CDF at negative values of Y can be computed form corresponding positive ones

$$\Phi(-0.5) = \mathbf{P}(Y \le -0.5) = 1 - \mathbf{P}(Y \le 0.5)$$
$$= 1 - \Phi(0.5) = 1 - 0.6915$$
$$= 0.3085$$

$$\Phi(-y) = 1 - \Phi(y),$$

for all y

Table of the CDF of Standard Normal

Z	0.00	0.01	0.02	0.03	0.04	0.05	0.06	0.07	0.08	0.09	
-						-					
0.0	0.5000	0.5040	0.5080	0.5120	0.5159	0.5199	0.5239	0.5279	0.5319	0.5359	
0.1	0.5398	0.5438	0.5478	0.5517	0.5557	0.5596	0.5636	0.5675	0.5714	0.5753	
0.2	0.5793	0.5832	0.5871	0.5910	0.5948	0.5987	0.6026	0.6064	0.6103	0.6141	
0.3	0.6179	0.6217	0.6255	0.6293	0.6331	0.6368	0.6406	0.6443	0.6480	0.6517	
0.4	0.6554	0.6591	0.6628	0.6664	0.6700	0.6736	0.6772	0.6808	0.6844	0.6879	
0.5	0.6915	0.6950	0.6985	0.7019	0.7054	0.7088	0.7123	0.7157	0.7190	0.7224	
0.6	0.7257	0.7291	0.7324	0.7357	0.7389	0.7422	0.7454	0.7486	0.7517	0.7549	
0.7	0.7580	0.7611	0.7642	0.7673	0.7704	0.7734	0.7764	0.7794	0.7823	0.7854	
0.8	0.7881	0.7910	0.7939	0.7967	0.7995	0.8023	0.8051	0.8078	0.8106	0.8133	
0.9	0.8159	0.8186	0.8212	0.8238	0.8264	0.8289	0.8315	0.8340	0.8365	0.8389	
1.0	0.8413	0.8438	0.8461	0.8485	0.8508	0.8531	0.8554	0.8577	0.8599	0.8621	
1.1	0.8643	0.8665	0.8686	0.8708	0.8729	0.8749	0.8770	0.8790	0.8804	0.8830	
1.2	0.8849	0.8869	0.8888	0.8907	0.8925	0.8944	0.8962	0.8980	0.8997	0.9015	
1.3	0.9032	0.9049	0.9066	0.9082	0.9099	0.9115	0.9131	0.9147	0.9162	0.9177	
1.4	0.9192	0.9207	0.9222	0.9236	0.9251	0.9265	0.9279	0.9292	0.9306	0.9319	
1.5	0.9332	0 0245	0 0257	0.9370	0.9382	0.9394	0.9406	0.9418	0.9429	0.9441	
		0.9345	0.9357 0.9474			0.9594	0.9408	0.9418	0.9535	0.9545	
1.6	0.9452	0.9463		0.9484	0.9495					0.9545	
	0.9554	0.9564	0.9573	0.9582	0.9591	0.9599	0.9608	0.9616	0.9625	0.9633	
1.8	0.9641	0.9649	0.9656	0.9664	0.9671	0.9678	0.9686	0.9693	0.9699		
1.9	0.9713	0.9719	0.9726	0.9732	0.9738	0.9744	0.9750	0.9756	0.9761	0.9767	
2.0	0.9773	0.9778	0.9783	0.9788	0.9793	0.9798	0.9803	0.9808	0.9812	0.9817	
2.1	0.9821	0.9826	0.9830	0.9834	0.9838	0.9842	0.9846	0.9850	0.9854	0.9857	
2.2	0.9861	0.9865	0.9868	0.9871	0.9874	0.9878	0.9881	0.9884	0.9887	0.9890	
2.3	0.9893	0.9896	0.9898	0.9901	0.9904	0.9906	0.9909	0.9911	0.9913	0.9916	
2.4	0.9918	0.9920	0.9922	0.9924	0.9927	0.9929	0.9931	0.9932	0.9934	0.9936	
2.5	0.9938	0.9940	0.9941	0.9943	0.9945	0.9946	0.9948	0.9949	0.9951	0.9952	
2.6	0.9953	0.9955	0.9956	0.9957	0.9959	0.9960	0.9961	0.9962	0.9963	0.9964	
2.0	0.9965	0.9955	0.9956	0.9968	0.9969	0.9900	0.9971	0.9962	0.9903	0.9974	
2.8	0.9905	0.9975	0.9987	0.9908	0.9909	0.9978	0.9979	0.9972	0.9973	0.9981	
2.9	0.9974	0.9982	0.9982	0.9983	0.9984	0.9978	0.9975	0.9985	0.9986	0.9986	
2.3	0.3301	0.3302	0.3302	0.3303	0.7704	0.3304	0.3303	0.9900	0.3700	0.9900	

CDF Calculation of the Normal

• The CDF of a normal random variable X with mean μ and variance σ^2 is obtained using the standard normal table as

$$\mathbf{P}(X \le x) = \mathbf{P}\left(\frac{X-\mu}{\sigma} \le \frac{x-\mu}{\sigma}\right) = \mathbf{P}\left(Y \le \frac{x-\mu}{\sigma}\right) = \Phi\left(\frac{x-\mu}{\sigma}\right)$$

 $\begin{pmatrix} \text{Let } Y = \frac{X - \mu}{\sigma}. \text{ Since } X \text{ is normal and } Y \text{ is a linear function of } X, \\ Y \text{ hence is also normal (with mean 0 and variance 1).} \\ \mathbf{E}[Y] = \frac{\mathbf{E}[X] - \mu}{\sigma} = 0, \text{ var } (Y) = \frac{\text{var } (X)}{\sigma^2} = 1 \end{pmatrix}$

Illustrative Examples (1/3)

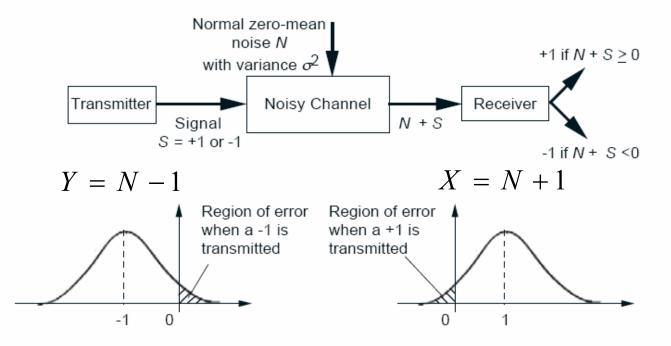
• Example 3. 7. Using the Normal Table. The annual snowfall at a particular geographic location is modeled as a normal random variable with a mean of $\mu = 60$ inches, and a standard deviation of $\sigma = 20$. What is the probability that this year's snowfall will be at least 80 inches?

$$P(X \ge 80) = 1 - P(X \le 80)$$

= $1 - P\left(Y \le \frac{80 - 60}{20}\right)$
= $1 - \Phi(1)$
= $1 - 0.8413$
= 0.1587

Illustrative Examples (2/3)

- Example 3. 8. Signal Detection.
 - A binary message is transmitted as a signal that is either -1 or +1. The communication channel corrupts the transmission with additive normal noise with mean $\mu = 0$ and variance $\sigma = 1$. The receiver concludes that the signal -1 (or +1) was transmitted if the value received is < 0 (or \ge 0, respectively).
 - What is the probability of error?



Illustrative Examples (3/3)

• Probability of error when sending signal -1

$$P(Y \ge 0) = P(N - 1 \ge 0) = P(N \ge 1)$$

mean of N
$$= P\left(\frac{N - 0}{\sigma} \ge \frac{1}{\sigma}\right) = 1 - \Phi\left(\frac{1}{\sigma}\right)$$

variance of N

• Probability of error when sending signal 1

$$P(X < 0) = P(N + 1 < 0) = P(N < -1)$$
$$= P\left(\frac{N - 0}{\sigma} < \frac{-1}{\sigma}\right) = \Phi\left(-\frac{1}{\sigma}\right) = 1 - \Phi\left(\frac{1}{\sigma}\right)$$

More Factors about Normal

- The normal random variable plays an important role in a broad range of probabilistic models
 - It models well the additive effect of many independent factors, in a variety of engineering, physical, and statistical contexts
 - The sum of a large number of independent and identically distributed (not necessarily normal) random variables has an approximately normal CDF, regardless of the CDF of the individual random variables (See Chapter 7)

 $W = X_1 + X_2 + \ldots + X_n (X_1, X_2, \ldots, X_n \text{ are i.i.d.})$

We can approximate any probability distribution (the PDF of a random variable) with the linear combination of an enough number of normal distributions

$$f_Y(y) = \alpha_1 f_2$$

$$(X_1, X_2, \dots, X_n)$$

հո

$$f_{Y}(y) = \alpha_{1} f_{X_{1}}(y) + \alpha_{2} f_{X_{2}}(y) + \dots + \alpha_{2} f_{X_{2}}(y)$$

$$(X_{1}, X_{2}, \dots, X_{n} \text{ are normal}, \ \sum_{k=1}^{K} \alpha_{k} = 1)$$

Relation between the **Geometric** and **Exponential** (1/2)

• The CDF of the geometric

$$F_{\text{geo}}(n) = \sum_{k=1}^{n} (1-p)^{k-1} p = p \frac{1-(1-p)^n}{1-(1-p)} = 1-(1-p)^n$$

for n = 1, 2, ...

• The CDF of the exponential

$$F_{\exp}(x) = \int_0^x \lambda e^{-\lambda x} dx = -e^{-\lambda x} \Big|_0^x = 1 - e^{-\lambda x}$$

for $x > 0$

• Compare the above two CDFs and let

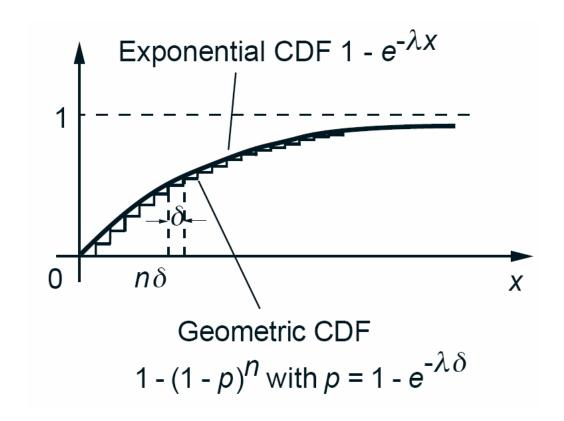
$$e^{-\lambda x} = (1-p)^{n}$$

$$\Rightarrow x = n \cdot \frac{-1}{\lambda} \ln(1-p) \left(\text{let } \delta = \frac{-1}{\lambda} \ln(1-p) > 0 \right)$$

$$\Rightarrow x = n \cdot \delta \quad \left(\therefore 1-p = e^{-\lambda \delta} \right)$$

Relation between the **Geometric** and **Exponential** (2/2)

:
$$F_{\exp}(\delta n) = 1 - e^{-\lambda \delta n} = 1 - (1 - p)^n = F_{geo}(n)$$



Recitation

- SECTION 3.1 Continuous Random Variables and PDFs
 - Problems 2, 3, 4
- SECTION 3.2 Cumulative Distribution Functions
 - Problems 6, 7, 8
- SECTION 3.3 Normal Random Variables
 - Problems 9, 10, 12