Further Topics on Random Variables: Convolution, Conditional Expectation and Variance



Berlin Chen
Department of Computer Science & Information Engineering
National Taiwan Normal University



Reference:

Sums of Independent Random Variables (1/2)

• Recall: If X and Y are independent random variables, the distribution (PMF or PDF) of W=X+Y can be obtained by computing and inverting the **transform**

$$M_W(s) = M_X(s)M_Y(s)$$

- We also can use the **convolution** method to obtain the distribution of W = X + Y
 - If X and Y are independent discrete random variables with integer values

$$p_{W}(w) = \mathbf{P}(X + Y = w) = \sum_{\{(x,y)|x+y=w\}} \mathbf{P}(X = x, Y = y)$$

$$= \sum_{x} \mathbf{P}(X = x, Y = w - x) = \sum_{x} \mathbf{P}(X = x) \mathbf{P}(Y = w - x)$$

$$= \sum_{x} p_{X}(x) p_{Y}(w - x) \qquad \text{also equivalent to } \sum_{y} p_{X}(w - y) p_{Y}(y)$$

$$\sum_{x} \mathbf{Convolution of PMFs of } X \text{ and } Y \qquad \text{Probability-Berlin Chen 2}$$

Sums of Independent Random Variables (2/2)

- If X and Y are independent continuous random variables, the PDF $f_W(w)$ of W=X+Y can be obtained by

$$f_W(w) = \int_{-\infty}^{\infty} f_X(x) f_Y(w - x) dx$$
Convolution of PMFs of X and Y
$$\left(\text{also equivalent to } \int_{-\infty}^{\infty} f_X(w - x) f_Y(y) dy\right)$$

Note that

Note that
$$\mathbf{P}(W \le w|X = x) = \mathbf{P}(X + Y \le w|X = x)$$
 independence assumption
$$= \mathbf{P}(x + Y \le w)$$

$$= \mathbf{P}(X + Y \le w)$$

$$= \mathbf{P}(Y \le w - x)$$

$$\Rightarrow F_{W|X}(w|x) = F_{Y}(w - x)$$
 Applying the multiplication (chain $f_{W,X}(w,x) = f_{X}(x)f_{W|X}(w|x)$
$$= f_{X}(x)f_{Y}(w - x)$$

Differentiate the CDFs of both sides with respect to w

$$\Rightarrow f_{W|X}(w|x) = f_Y(w-x)$$

Applying the multiplication (chain) rule, we have

$$f_{W,X}(w,x) = f_X(x)f_{W|X}(w|x)$$

$$= f_X(x)f_Y(w-x)$$

Finally, by marginalization, we can have

$$f_W(w) = \int_{-\infty}^{\infty} f_{W,X}(w, x) dx$$
$$= \int_{-\infty}^{\infty} f_X(x) f_Y(w - x) dx$$

Illustrative Examples (1/4)

Example 4.13. Let X and Y be independent and have

PMFs given by
$$p_X(x) = \begin{cases} 1/3, & \text{if } x = 1, 2, 3, \\ 0, & \text{otherwise.} \end{cases}$$

$$p_Y(y) = \begin{cases} 1/2, & \text{if } y = 0, \\ 1/3, & \text{if } y = 1, \\ 1/6, & \text{if } y = 2, \\ 0, & \text{otherwise.} \end{cases}$$

- Calculate the PMF of W=X+Y by convolution.

We know that the range of possible value of W are integers from the range [1, 5]

$$p_{W}(1) = \sum_{x} p_{X}(x)p_{Y}(1-x)$$

$$= p_{X}(1)p_{Y}(0)$$

$$= 1/3 \cdot 1/2 = 1/6$$

$$p_{W}(2) = \sum_{x} p_{X}(x)p_{Y}(2-x)$$

$$= p_{X}(1)p_{Y}(1) + p_{X}(2)p_{Y}(1) + p_{X}(3)p_{Y}(1) + p_{X}(3)p_{Y}(1)$$

$$= 1/3 \cdot 1/3 + 1/3 \cdot 1/2$$

$$= 1/3 \cdot 1/3 + 1/3 \cdot 1/2$$

$$= 1/9 + 1/6 = 5/18$$

$$p_{W}(3) = \sum_{x} p_{X}(x)p_{Y}(3-x)$$

$$= p_{X}(1)p_{Y}(2) + p_{X}(2)p_{Y}(1) + p_{X}(3)p_{Y}(1)$$

$$= 1/3 \cdot 1/6 + 1/3 \cdot 1/3$$

$$= 1/18 + 1/9 = 1/6$$

$$p_{W}(3) = \sum_{x} p_{X}(x)p_{Y}(1) + p_{X}(3)p_{Y}(1)$$

$$= 1/3 \cdot 1/6 + 1/3 \cdot 1/3$$

$$= 1/18 + 1/9 = 1/6$$

$$p_{W}(3) = \sum_{x} p_{X}(x)p_{Y}(1) + p_{X}(3)p_{Y}(1)$$

$$= 1/3 \cdot 1/6 + 1/3 \cdot 1/3$$

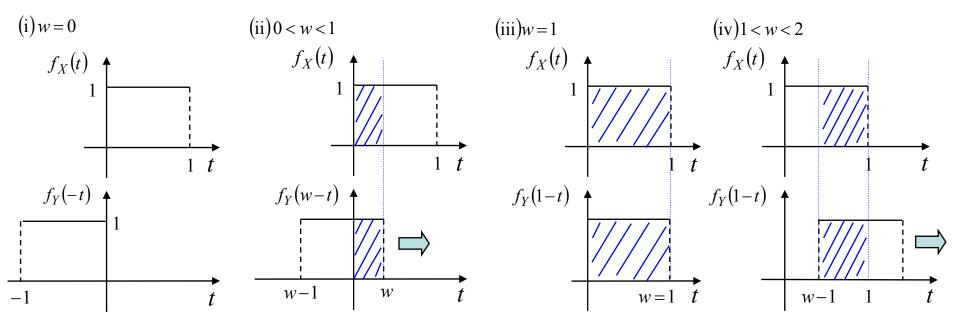
$$= 1/18 + 1/9 = 1/6$$

Illustrative Examples (2/4)

Example 4.14. The random variables X and Y are independent and uniformly distributed in the interval [0, 1]. The PDF of W=X+Y is

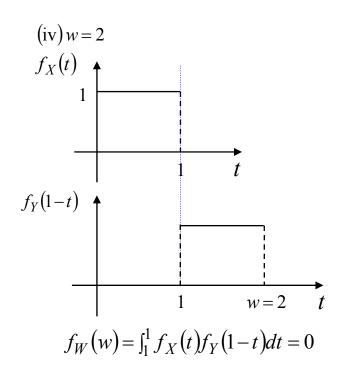
$$f_W(w) = \int_{-\infty}^{\infty} f_X(t) f_Y(w-t) dt$$

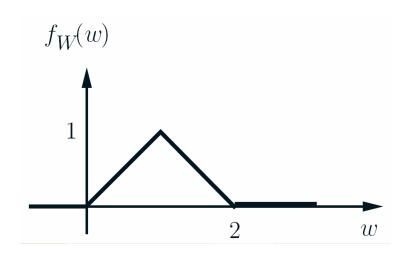
We know that the range of possible value of W are in the range [0, 2]



 $f_{W}(0) = \int_{0}^{0} f_{X}(t) f_{Y}(-t) dt = 0 \quad f_{W}(w) = \int_{0}^{w} f_{X}(t) f_{Y}(w-t) dt = w \quad f_{W}(1) = \int_{0}^{1} f_{X}(t) f_{Y}(1-t) dt = 1 \quad f_{W}(w) = \int_{w-1}^{1} f_{X}(t) f_{Y}(1-t) dt = 2 - w$ Probability-Berlin Chen 5

Illustrative Examples (3/4)





$$\therefore f_W(w) = \begin{cases} w, & \text{if } 0 \le w \le 1 \\ 2 - w, & \text{if } 1 \le w \le 2 \\ 0, & \text{otherwise} \end{cases}$$

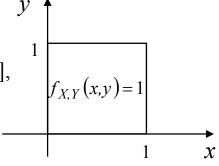
or as
$$f_W(w) = \begin{cases} \min\{1, w\} - \max\{0, w-1\}, & 0 \le w \le 2\\ 0, & \text{otherwise} \end{cases}$$

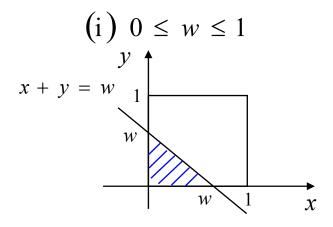
shown in textbook

Illustrative Examples (4/4)

Or, we can use the "Derived Distribution" method previously introduced in Section 3.6

Since X and Y are indepent random varibles uniformly distribute d in [0, 1], we have their joint PDF $f_{X,Y}(x,y) = f_X(x)f_Y(y) = 1$, for $0 \le x,y \le 1$





$$F_{W}(w) = \mathbf{P}(W \le w) = \mathbf{P}(X + Y \le w)$$
$$= \frac{1}{2}w^{2}$$
$$\Rightarrow f_{W}(w) = w$$

(ii)
$$1 \le w \le 2$$

$$y \longrightarrow x + y = w$$

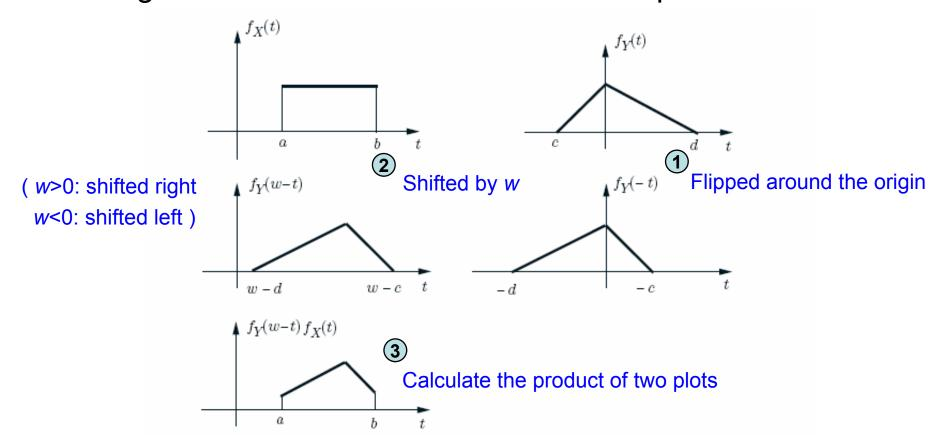
$$1 \longrightarrow x + y = w$$

$$\therefore f_W(w) = \begin{cases} w, & \text{if } 0 \le w \le 1 \\ 2 - w, & \text{if } 1 \le w \le 2 \\ 0, & \text{otherwise} \end{cases}$$

$$F_W(w) = \mathbf{P}(W \le w) = \mathbf{P}(X + Y \le w)$$
$$= 1 - \frac{1}{2}(2 - w)^2$$
$$\Rightarrow f_W(w) = 2 - w$$

Graphical Calculation of Convolutions

• **Figure 4.4.** Illustration of the convolution calculation. For the value of W under consideration, $f_W(w)$ is equal to the integral of the function shown in the last plot.



Revisit: Conditional Expectation and Variance

- Goal: To introduce two useful probability laws
 - Law of Iterated Expectations

$$\mathbf{E}\big[\mathbf{E}\big[X\big|Y\big]\big] = \mathbf{E}\big[X\big]$$

Law of Total Variance

$$\operatorname{var}(X) = \mathbb{E}\left[\operatorname{var}(X|Y)\right] + \operatorname{var}(\mathbb{E}\left[X|Y\right])$$

More on Conditional Expectation

• Recall that the conditional expectation $\mathbf{E}[X|Y=y]$ is defined by

$$\mathbf{E}\big[X\big|Y=y\big] = \sum_{x} x \cdot p_{X\big|Y}\big(x\big|y\big), \qquad \text{(If} \quad X \quad \text{is discrete)}$$

$$\mathbf{E}\big[X\big|Y=y\big] = \int_{-\infty}^{\infty} x \cdot f_{X\big|Y}\big(x\big|y\big)dx. \quad \text{(If} \quad X \quad \text{is continuous)}$$

- $\mathbf{E}[X|Y=y]$ in fact can be viewed as a function of Y, because its value depends on the value \mathcal{Y} of Y
 - Is $\mathbf{E}[X|Y]$ a random variable ?

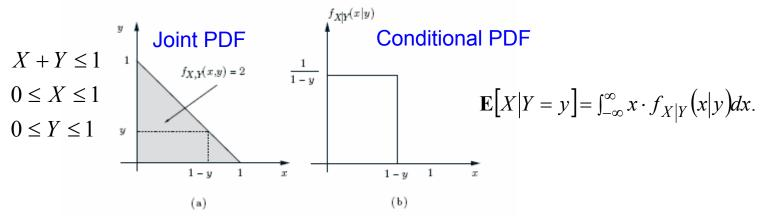
and

- What is the expected value of $\mathbf{E}[X|Y]$?
 - Note also that the expectation of a function g(Y) of Y

$$\mathbf{E}[g(Y)] = \begin{cases} \sum_{y} g(y)p_{Y}(y), & \text{if } Y \text{ is discrete} \\ \int_{-\infty}^{\infty} g(y)f_{Y}(y)dy, & \text{if } Y \text{ is continuous} \end{cases}$$

An Illustrative Example (1/2)

• **Example 4.15.** Let the random variables X and Y have a joint PDF which is equal to 2 for (x,y) belonging to the triangle indicated below and zero everywhere else.



- What's the value of $\mathbf{E}[X|Y=y]$?

$$f_Y(y) = \int_{-\infty}^{\infty} f_{X,Y}(x, y) dx$$

= $\int_{0}^{1-y} f_{X,Y}(x, y) dx$ (:: $X + Y \le 1$)
= $\int_{0}^{1-y} 2 dx = 2(1-y)$, $0 \le y \le 1$

$$f_{X|Y}(x|y) = \frac{f_{X,Y}(x,y)}{f_Y(y)} = \frac{1}{1-y}$$
for $0 \le x \le 1-y$ where $0 \le y \le 1$

$$\therefore \mathbf{E}[X|Y=y] = \int_0^{1-y} x \cdot \frac{1}{1-y} dx$$

$$= \frac{1}{2(1-y)} \cdot x^2 \Big|_0^{1-y} = \frac{1-y}{2}$$

(a linear function of Y) Probability-Berlin Chen 11

An Illustrative Example (2/2)

- We saw that $\mathbf{E}[X|Y=y]=(1-y)/2$. Hence, $\mathbf{E}[X|Y]$ is the random variable (1-Y)/2 :

$$\mathbf{E}[X|Y] = \frac{(1-Y)}{2}$$

– The expectation of $\mathbf{E}[X|Y]$

$$\mathbf{E}\big[\mathbf{E}\big[X\big|Y\big]\big] = \int_{-\infty}^{\infty} \mathbf{E}\big[X\big|Y = y\big] f_Y(y) dy = \mathbf{E}\big[X\big]$$



Total Expectation Theorem

For this problem, we thus have

$$\mathbf{E}[X] = \mathbf{E}[\mathbf{E}[X|Y]] = \mathbf{E}[(1-Y)/2] = (1-\mathbf{E}[Y])/2$$

$$\mathbf{E}[Y] = \int_0^1 y \cdot f_Y(y) dy \qquad \therefore \mathbf{E}[X] = (1-\mathbf{E}[Y])/2 = 1/3$$

$$= \int_0^1 y \cdot 2(1-y) dy$$

$$= y^2 - (2/3)y^3 \Big|_0^1$$

$$= 1/3$$

Law of Iterated Expectations

$$\mathbf{E}\big[\mathbf{E}\big[X\big|Y\big]\big] = \mathbf{E}\big[X\big]$$

$$\mathbf{E}\big[\mathbf{E}\big[X\big|Y\big]\big] = \begin{cases} \sum_{y} \mathbf{E}\big[X\big|Y=y\big]p_{Y}(y), & \text{(If } Y \text{ is discrete)} \\ \int_{-\infty}^{\infty} \mathbf{E}\big[X\big|Y=y\big]f_{Y}(y)dy. & \text{(If } Y \text{ is continuous)} \end{cases}$$

An Illustrative Example (1/2)

- Example 4.16. We start with a stick of length l. We break it at a point which is chosen randomly and uniformly over its length, and keep the piece that contains the left end of the stick. We then repeat the same process on the stick that we were left with.
 - What is the expected length of the stick that we are left with, after breaking twice?

Let Y be the length of the stick after we break for the first time. Let X be the length after the second time.

$$f_Y(y) = \begin{cases} \frac{1}{l}, & \text{for } 0 \le y \le l \\ 0, & \text{otherwise} \end{cases} \text{ and } f_{X|Y}(x|y) = \begin{cases} \frac{1}{y}, & \text{for } 0 \le x \le y \\ 0, & \text{otherwise} \end{cases}$$

uniformly distributed

uniformly distributed

An Illustrative Example (2/2)

By the Law of Iterated Expectations, we have

$$\mathbf{E}[X] = \mathbf{E}[\mathbf{E}[X|Y]]$$

$$= \int_{0}^{l} \mathbf{E}[X|Y = y] f_{y}(y) dy = \int_{0}^{l} \left[\int_{0}^{y} x f_{X|Y}(x|y) dx \right] f_{y}(y) dy$$

$$= \int_{0}^{l} \left[\int_{0}^{y} x \frac{1}{y} dx \right] \frac{1}{l} dy = \int_{0}^{l} \left[\frac{1}{y} \cdot \frac{x^{2}}{2} \Big|_{0}^{y} \right] \frac{1}{l} dy$$

$$= \frac{1}{l} \cdot \int_{0}^{l} \frac{y}{2} dy = \frac{1}{l} \cdot \frac{y^{2}}{4} \Big|_{0}^{l} \qquad \text{Note that } \mathbf{E}[X|Y = y] = \frac{y}{2}$$

$$= \frac{l}{4}$$

$$\begin{cases} X = x & \text{if } Y = y \\ Y = y \end{cases}$$

Averaging by Section (1/3)

 Averaging by section can be viewed as a special case of the law of iterated expectations

- Example 4.17. Averaging Quiz Scores by Section.
 - A class has n students and the quiz score of student i is x_i . The average quiz score is

$$m = \frac{1}{n} \sum_{i=1}^{n} x_i$$

– If students are divided into k disjoint subsets $A_1,A_{2,}\dots,A_k$, the average score in section s is

$$m_{S} = \frac{1}{n_{S}} \sum_{x_{i} \in A_{S}} x_{i}$$

Averaging by Section (2/3)

Example 4.17. (cont.)

- The average score of over the whole class can be computed by taking a weighted average of the average score m_s of each class s, while the weight given to section s is proportional to the number of students in that section

$$\sum_{S=1}^{k} \frac{n_S}{n} m_S = \sum_{S=1}^{k} \frac{n_S}{n} \cdot \frac{1}{n_S} \sum_{X_i \in A_S} x_i$$

$$= \frac{1}{n} \sum_{S=1}^{k} \sum_{X_i \in A_S} x_i$$

$$= \frac{1}{n} \sum_{i=1}^{n} x_i$$

$$= m$$

Averaging by Section (3/3)

- Example 4.17. (cont.)
 - Its relationship with the law of iterated expectations
 - Two random variable defined
 - X : quiz score of a student (or outcome)
 - » Each student (or outcome) is uniformly distributed
 - Y: section of a student $Y \in \{1, ..., k\}$

$$\Rightarrow \mathbf{E}[X] = m$$
 (?)

$$\mathbf{E}[X|Y=s] = \frac{1}{n_s} \sum_{i \in A_s} x_i = m_s \qquad (?)$$

$$\therefore P(Y=s) = \frac{n_s}{n} \qquad (?)$$

$$\therefore m = \mathbf{E}[X] = \mathbf{E}[\mathbf{E}[X|Y]] = \sum_{s=1}^{k} \mathbf{E}[X|Y = s]P(Y = s)$$

$$=\sum_{s=1}^{k}m_{s}\cdot\frac{n_{s}}{n}$$

More on Conditional Variance

• Recall that the conditional variance of X, given Y = y, is defined by

$$\operatorname{var}(X|Y=y) = \mathbf{E}[(X-\mathbf{E}[X|Y=y])^2|Y=y]$$

- $\operatorname{var}(X|Y)$ in fact can be viewed as a function of Y , because its value $\operatorname{var}(X|Y=y)$ depends on the value Y of Y
 - Is var(X|Y) a random variable?
 - What is the expected value of $\operatorname{var}(X|Y)$?

Law of Total Variance

• The expectation of the conditional variance $\mathrm{var}(X|Y)$ is related to the unconditional variance $\mathrm{var}(X)$

$$\operatorname{var}(X) = \mathbf{E}[\operatorname{var}(X|Y)] + \operatorname{var}(\mathbf{E}[X|Y])$$

$$\operatorname{var}(X) = \mathbf{E}[X^{2}] - (\mathbf{E}[X])^{2}$$

$$= \mathbf{E}[\mathbf{E}[X^{2}|Y]] - (\mathbf{E}[\mathbf{E}[X|Y]])^{2}$$

$$= \mathbf{E}[\mathbf{E}[X^{2}|Y]] - (\mathbf{E}[\mathbf{E}[X|Y]])^{2}$$

$$= \mathbf{E}[X^{2}] - (\mathbf{E}[X|Y])^{2}$$

$$= \mathbf{E}[\mathbf{var}(X|Y) + (\mathbf{E}[X|Y])^{2}] - (\mathbf{E}[\mathbf{E}[X|Y]])^{2}$$

$$= \mathbf{E}[\operatorname{var}(X|Y)] + \mathbf{E}[(\mathbf{E}[X|Y])^{2}] - (\mathbf{E}[\mathbf{E}[X|Y]])^{2}$$

$$= \mathbf{E}[\operatorname{var}(X|Y)] + \mathbf{E}[(\mathbf{E}[X|Y])^{2}] - (\mathbf{E}[\mathbf{E}[X|Y]])^{2}$$

$$= \mathbf{E}[\operatorname{var}(X|Y)] + \operatorname{var}(\mathbf{E}[X|Y])$$

Illustrative Examples (1/4)

- **Example 4.16. (continued)** Consider again the problem where we break twice a stick of length, at randomly chosen points, with Y being the length of the stick after the first break and X being the length after the second break
 - Calculate var(X) using the law of total variance $\operatorname{var}(X) = \mathbf{E}[\operatorname{var}(X|Y)] + \operatorname{var}(\mathbf{E}[X|Y])$

We know that
$$f_Y(y) = \begin{cases} \frac{1}{l}, & \text{for } 0 \le y \le l \\ 0, & \text{otherwise} \end{cases}$$
 and $f_{X|Y}(x|y) = \begin{cases} \frac{1}{y}, & \text{for } 0 \le x \le y \\ 0, & \text{otherwise} \end{cases}$

is uniformly distribute d in [a, b], then its variance is

$$\operatorname{var}(Z) = \frac{(b-a)^2}{12}$$

We also know that if a random variable
$$Z$$
 is uniformly distribute d in $[a, b]$, then its variance is
$$var(Z) = \frac{(b-a)^2}{12}$$
 expressed as $\frac{Y^2}{12}$ (That is $var(X|Y) = \frac{Y^2}{12}$) (a function of Y) Probability-Berlin Chen 21

Illustrative Examples (2/4)

$$\mathbf{E}\left[\operatorname{var}(X|Y)\right] = \int_0^l \operatorname{var}(X|Y = y) f_Y(y) dy$$
$$= \int_0^l \frac{y^2}{12} \frac{1}{l} dy$$
$$= \frac{y^3}{36 \cdot l} \Big|_0^l = \frac{l^2}{36}$$

$$\therefore \operatorname{var}(X) = \mathbf{E}[\operatorname{var}(X|Y)] + \operatorname{var}(\mathbf{E}[X|Y])$$
$$= \frac{l^2}{36} + \frac{l^2}{48} = \frac{7 \cdot l^2}{144}$$

Note that
$$\mathbf{E}[X|Y=y] = \frac{y}{2}$$
 cf. p.14

$$\Rightarrow \mathbf{E}[X|Y] = \frac{Y}{2}$$
 (a function of Y)

$$\Rightarrow \text{var}(\mathbf{E}[X|Y])$$

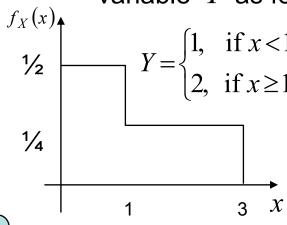
$$= \text{var}(\frac{Y}{2}) = \frac{1}{4} \text{var}(Y)$$

$$= \frac{1}{4} \cdot \frac{l^2}{12} = \frac{l^2}{48}$$
 (Y is uniformly distributed)

Illustrative Examples (3/4)

Example 4.20. Computing Variances by Conditioning.

 Consider a continuous random variable X with the PDF given in the following figure. We define an auxiliary (discrete) random variable Y as follows:



$$\Rightarrow p_Y(1) = \int_0^1 1/2 dx = 1/2$$

$$p_Y(2) = \int_1^3 1/4 dx = 1/2$$

$$f_{X|Y}(x|Y=1) = \begin{cases} 0, \text{ otherwise} \\ 0, \text{ otherwise} \end{cases}$$

$$= 1/12 \cdot 1/2 + 1$$

$$f_{X|Y}(x|Y=2) = \begin{cases} 1/2, \text{ for } 1 \le x \le 3 \\ 0, \text{ otherwise} \end{cases}$$
Note that $f_{X|A}(x) = \begin{cases} \frac{f_X(x)}{P(X \in A)}, \text{ if } x \in A \\ 0, \text{ otherwise} \end{cases}$

$$\operatorname{var}(X) = \mathbb{E}[\operatorname{var}(X|Y)] + \operatorname{var}(\mathbb{E}[X|Y])$$

We know that if a random variable Zis uniformly distribute d in [a, b], then its variance is

$$\operatorname{var}(Z) = \frac{(b-a)^2}{12}$$

2
$$\operatorname{var}(X|Y=1) = (1-0)^2 / 12 = 1/12$$

 $\operatorname{var}(X|Y=2) = (3-1)^2 / 12 = 1/3$

$$\Rightarrow f_{X|Y}(x|Y=1) = \begin{cases} 1, & \text{for } 0 \le x \le 1 \\ 0, & \text{otherwise} \end{cases} \Rightarrow \mathbf{E}[\text{var}(X|Y)] = \text{var}(X|Y=1)p_Y(1) + \text{var}(X|Y=2)p_Y(2)$$
$$= 1/12 \cdot 1/2 + 1/3 \cdot 1/2 = 5/24$$

Note that
$$f_{X|A}(x) = \begin{cases} \frac{f_X(x)}{P(X \in A)}, & \text{if } x \in A \\ 0, & \text{otherwise} \end{cases}$$

Illustrative Examples (4/4)

We know that if a random variable Z is uniformly distribute d in [a, b], then its mean is

$$E[Z] = \frac{a+b}{2}$$

(3)

$$\Rightarrow \mathbf{E}[X|Y=1] = (0+1)/2 = 1/2$$

$$\mathbf{E}[X|Y=2] = (1+3)/2 = 2$$

$$\mathbf{E}[\mathbf{E}[X|Y]] = \mathbf{E}[X]$$

$$= \mathbf{E}[X|Y=1]p_{Y}(1) + \mathbf{E}[X|Y=2]p_{Y}(2)$$

$$= 1/2 \cdot 1/2 + 2 \cdot 1/2 = 5/4$$

$$\operatorname{var}(\mathbf{E}[X|Y]) = (\mathbf{E}[X|Y])^{2} p_{Y}(1)$$

$$+ (\mathbf{E}[X|Y=2] - \mathbf{E}[\mathbf{E}[X|Y]])^{2} p_{Y}(2)$$

$$= (1/2 - 5/4)^{2} \cdot 1/2 + (2 - 5/4)^{2} \cdot 1/2$$

$$= 9/16$$

Note that for discrete random variable Z

$$\operatorname{var}(Z) = \mathbf{E}[(Z - \mathbf{E}(Z))^{2}] = \sum_{z} (z - \mathbf{E}(Z))^{2} p_{Z}(z)$$

Justification

$$\mathbf{E}[X] = \int_{-\infty}^{\infty} x \cdot f_X(x) dx$$

$$= \int_{0}^{1} x \cdot 1/2 dx + \int_{1}^{3} x \cdot 1/4 dx$$

$$= \frac{1}{4} x^{2} \Big|_{0}^{1} + \frac{1}{8} x^{2} \Big|_{1}^{3}$$

$$= 5/4$$

$$\operatorname{var}(x) = \int_{-\infty}^{\infty} (x - \mathbf{E}[X])^{2} \cdot f_X(x) dx$$

$$= \int_{0}^{1} (x - 5/4)^{2} \cdot 1/2 dx + \int_{1}^{3} (x - 5/4)^{2} \cdot 1/4 dx$$

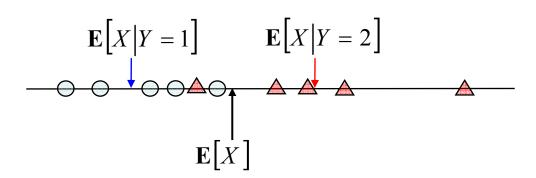
$$= \frac{1}{6} (x - 5/4)^{3} \Big|_{0}^{1} + \frac{1}{12} (x - 5/4)^{3} \Big|_{1}^{3}$$

$$= \frac{1}{6} ((-1/4)^{3} - (-5/4)^{3}) + \frac{1}{12} ((7/4)^{3} - (-1/4)^{3})$$

$$= \frac{1}{6} \cdot \frac{124}{64} + \frac{1}{12} \cdot \frac{344}{64} = \frac{37}{48}$$

Averaging by Section

For a two-section (or two-cluster) problem



$$\bigcirc: x_i \in \text{section } 1$$

$$\triangle: x_i \in section 2$$

$$\mathbf{E}[X] = \mathbf{E}[\mathbf{E}[X|Y]] = \sum_{s} \mathbf{E}[X|Y = s] P(Y = s)$$

$$\operatorname{var}(X) = \mathbf{E}[\operatorname{var}(X|Y)] + \operatorname{var}(\mathbf{E}[X|Y])$$
 These two measures have been widely used for linear discriminar

widely used for linear discriminant analysis (LDA)

average variability within individual sections

variability of $\mathbf{E}[X|Y]$ (the outcome means of individual sections)

Also called "within cluster" variation

Also called "between cluster" variation

Properties of Conditional Expectation and Variance

- $\mathbf{E}[X \mid Y = y]$ is a number, whose value depends on y.
- $\mathbf{E}[X \mid Y]$ is a function of the random variable Y, hence a random variable. Its experimental value is $\mathbf{E}[X \mid Y = y]$ whenever the experimental value of Y is y.
- $\mathbf{E}[\mathbf{E}[X \mid Y]] = \mathbf{E}[X]$ (law of iterated expectations).
- $\operatorname{var}(X \mid Y)$ is a random variable whose experimental value is $\operatorname{var}(X \mid Y = y)$, whenever the experimental value of Y is y.
- $\bullet \ \operatorname{var}(X) = \mathbf{E} \big[\operatorname{var}(X \,|\, Y) \big] + \operatorname{var} \big(\mathbf{E}[X \,|\, Y] \big).$

Recitation

- SECTION 4.2 Convolutions
 - Problems 11, 12
- SECTION 4.3 More on Conditional Expectation and Variance
 - Problems 15, 16, 17