Language Modeling for Speech Recognition

Berlin Chen Department of Computer Science & Information Engineering National Taiwan Normal University

References:

- 1. X. Huang et. al., Spoken Language Processing, Chapter 11
- 2. R. Rosenfeld, "Two Decades of Statistical Language Modeling: Where Do We Go from Here?," Proceedings of IEEE, August, 2000
- 3. Joshua Goodman's (Microsoft Research) Public Presentation Material
- 4. S. M. Katz, "Estimation of probabilities from sparse data for the language model component of a speech recognizer," IEEE ASSP, March 1987
- 5. R. Kneser and H. Ney, "Improved backing-off for m-gram language modeling," ICASSP 1995
- 6. C.X. Zhai, "Statistical Language Models for Information Retrieval (Synthesis Lectures Series on Human Language Technologies)," Morgan & Claypool Publishers, 2008

What is Language Modeling ?

 Language Modeling (LM) deals with the probability distribution of word sequences, e.g.:

> P("hi")=0.01, $P("and nothing but the truth") \approx 0.001$ $P("and nuts sing on the roof") \approx 0$



From Joshua Goodman's material

What is Language Modeling ? (cont.)

• For a word sequence W, P(W) can be decomposed into a product of conditional probabilities:

$$P(W) = P(w_1, w_2, ..., w_m)$$

= $P(w_1)P(w_2|w_1)P(w_3|w_1, w_2)...P(w_m|w_1, w_2, ..., w_{m-1})$
= $P(w_1)\prod_{i=2}^{m} P(w_i|w_1, w_2, ..., w_{i-1})$

- E.g.: P("and nothing but the truth") = P("and") × P("nothing|and")
 × P("but|and nothing") × P("the|and nothing but")
 × P("truth|and nothing but the")
- However, it's impossible to estimate and store if *i* is large (data sparseness problem etc.) $P(w_i|w_1, w_2, ..., w_{i-1})$

History of w_i

What is LM Used for ?

- Statistical language modeling attempts to capture the regularities of natural languages
 - Improve the performance of various natural language applications by estimating the probability distribution of various linguistic units, such as words, sentences, and whole documents
 - The first significant model was proposed in 1980s

$$P(W) = P(w_1, w_2, ..., w_m)?$$

What is LM Used for ? (cont.)

- Statistical language modeling is most prevailing in many application domains
 - Speech recognition
 - Spelling correction
 - Handwriting recognition
 - Optical character recognition (OCR)
 - Machine translation
 - Document classification and routing
 - Information retrieval

Current Status

- Ironically, the most successful statistical language modeling techniques use very little knowledge of what language is
 - The most prevailing *n*-gram language models take no advantage of the fact that what is being modeled is language

$$P(w_i|w_1, w_2, ..., w_{i-1}) \approx P(w_i|w_{i-n+1}, w_{i-n+2}, ..., w_{i-1})$$

History of length n-1

- It may be a sequence of arbitrary symbols, with no deep structure, intention, or though behind then
- F. Jelinek said "put language back into language modeling"
 - "Closing remarks" presented at the 1995 Language Modeling Summer Workshop, Baltimore

LM in Speech Recognition

• For a given acoustic observation $X = x_1, x_2, ..., x_n$, the goal of speech recognition is to find out the corresponding word sequence $W = w_1, w_2, ..., w_m$ that has the maximum posterior probability P(W | X)

The Trigram Approximation

- The trigram modeling assumes that each word depends only on the previous two words (a window of three words total) → Second-order Markov modeling
 - "tri" means three, "gram" means writing

– E.g.:

 $P("the|... whole truth and nothing but") \approx P("the|nothing but")$ $P("truth|... whole truth and nothing but the") \approx P("truth|but the")$

- Similar definition for bigram (a window of two words in total)
- How do we find probabilities?
 - Get real text, and start counting (empirically)!

 $P("the | nothing but") \approx C["nothing but the"]/C["nothing but"]$

Probability may be 0

Maximum Likelihood Estimate (ML/MLE) for LM

• Given a a training corpus T and the language model Λ

Corpus
$$T = w_{1-th} w_{2-th} \dots w_{k-th} \dots w_{L-th}$$

Vocabulary $W = \{w_1, w_2, \dots, w_V\}$
N-grams with
same history
are collected
together
$$p(T | \Lambda) \cong \prod_{w_{k-th}} p(w_{k-th} | \text{history of } w_{k-th})$$

$$= \prod_{h} \prod_{w_i} \lambda_{hw_i}^{N_{hw_i}} \quad \forall h \in T, \quad \sum_{w_j} \lambda_{hw_j} = 1$$

– Essentially, the distribution of the sample counts N_{hw_i} with the same history h referred as a multinominal (polynominal) distribution

$$\forall h \in T, P(N_{hw_1}, \dots, N_{hw_v}) = \frac{N_h!}{\prod_{w_i} N_{hw_i}!} \prod_{w_i} \lambda_{hw_i}^{N_{hw_i}}, \sum_{w_i} N_{hw_i} = N_h \text{ and } \sum_{w_j} \lambda_{hw_j} = 1$$

where $p(w_i|h) = \lambda_{hw_i}, N_{hw_i} = C[hw_i], N_h = \sum C[hw_i] = C[h]$ in corpus T

...陳水扁 總統 訪問 美國 紐約 … 陳水扁 總統 在 巴拿馬 表示 ... P(總統 陳水扁)=? SP-Berlin Chen 9

 W_i

Maximum Likelihood Estimate (ML/MLE) for LM (cont.)

- Take logarithm of $p(T | \Lambda)$, we have $\Phi(\Lambda) = \log p(T | \Lambda) = \sum_{h} \sum_{w_i} N_{hw_i} \log \lambda_{hw_i}$
- For any pair (h, w_i) , try to maximize $\Phi(\Lambda)$ and subject to $\sum \lambda_{hw_{\pm}} = 1, \forall h$ $\frac{d \log x}{dx} = \frac{1}{x}$ $\implies^{w_j} \overline{\Phi}(\Lambda) = \Phi(\Lambda) + \sum_h l_h \left(\sum_{w_i} \lambda_{hw_j} - 1 \right)$ $\frac{\partial \overline{\Phi}(\Lambda)}{\partial \lambda_{hw_{i}}} = \frac{\partial \left[\sum_{h} \sum_{w_{i}} N_{hw_{i}} \log \lambda_{hw_{i}} + \sum_{h} l_{h} \left(\sum_{w_{j}} \lambda_{hw_{j}} - 1\right)\right]}{\partial \lambda_{hw_{i}}}$ $\Rightarrow \frac{N_{hw_{i}}}{\lambda_{hw_{i}}} + l_{h} = 0 \Rightarrow \frac{N_{hw_{1}}}{\lambda_{hw_{1}}} = \frac{N_{hw_{2}}}{\lambda_{hw_{2}}} = \dots = \frac{N_{hw_{V}}}{\lambda_{hw_{V}}} = -l_{h}$ $\frac{1}{2} = \frac{2}{4} = \frac{3}{6} = \frac{1+2+3}{2+4+6}$ $\Rightarrow \frac{\sum_{w_s} N_{hw_s}}{\sum \lambda_{hw_j}} = -l_h \Rightarrow l_h = -\sum_{w_s} N_{hw_s} = -N_h$ $\therefore \hat{\lambda}_{hw_{i}} = \frac{N_{hw_{i}}}{N_{i}} = \frac{C [hw_{i}]}{C [h]}$

Lagrange Multiplier: http://www.slimy.com/~steuard/teaching/tutorials/Lagrange.html

Main Issues for LM

- Evaluation
 - How can you tell a good language model from a bad one
 - Run a speech recognizer or adopt other statistical measurements
- Smoothing
 - Deal with data sparseness of real training data
 - Various approaches have been proposed
- Caching
 - If you say something, you are likely to say it again later
 - Adjust word frequencies observed in the current conversation
- Clustering
 - Group words with similar properties (similar semantic or grammatical) into the same class
 - Another efficient way to handle the data sparseness problem

Evaluation

- Two most common metrics for evaluation a language model
 - Word Recognition Error Rate (WER)
 - Perplexity (PP)
- Word Recognition Error Rate
 - Requires the participation of a speech recognition system (slow!)
 - Need to deal with the combination of acoustic probabilities and language model probabilities (penalizing or weighting between them)

- Perplexity
 - Perplexity is geometric average inverse language model probability (measure language model difficulty, not acoustic difficulty/confusability)

$$PP(\boldsymbol{W} = w_1, w_2, ..., w_m) = \sqrt[m]{\frac{1}{P(w_1)} \cdot \prod_{i=2}^{m} \frac{1}{P(w_i \mid w_1, w_2, ..., w_{i-1})}}$$

- Can be roughly interpreted as the geometric mean of the branching factor of the text when presented to the language model w_{i-2}, w_{i-1}
- For trigram modeling:

$$PP(\boldsymbol{W} = w_1, w_2, ..., w_m) = \sqrt[m]{\frac{1}{P(w_1)} \cdot \frac{1}{P(w_2|w_1)} \cdot \prod_{i=3}^m \frac{1}{P(w_i|w_{i-2}, w_{i-1})}}$$

- More about Perplexity
 - Perplexity is an indication of the complexity of the language if we have an accurate estimate of P(W)
 - A language with higher perplexity means that the number of words branching from a previous word is larger on average
 - A langue model with perplexity *L* has roughly the same difficulty as another language model in which every word can be followed by *L* different words with equal probabilities
 - Examples:
 - Ask a speech recognizer to recognize digits: "0, 1, 2, 3, 4, 5, 6, 7, 8, 9" – easy – perplexity ≈10
 - Ask a speech recognizer to recognize names at a large institute (10,000 persons) – hard – perplexity ≈ 10,000

- More on Perplexity (Cont.)
 - Training-set perplexity: measures how the language model fits the training data
 - Test-set perplexity: evaluates the generalization capability of the language model
 - When we say perplexity, we mean "test-set perplexity"

- Is a language model with lower perplexity is better?
 - The true (optimal) model for data has the lowest possible perplexity
 - The lower the perplexity, the closer we are to the true model
 - Typically, perplexity correlates well with speech recognition word error rate
 - Correlates better when both models are trained on same data
 - Doesn't correlate well when training data changes
 - The 20,000-word continuous speech recognition for Wall Street Journal (WSJ) task has a perplexity about 128 ~ 176 (trigram)
 - The 2,000-word conversational Air Travel Information System (ATIS) task has a perplexity less than 20

• The perplexity of bigram with different vocabulary size

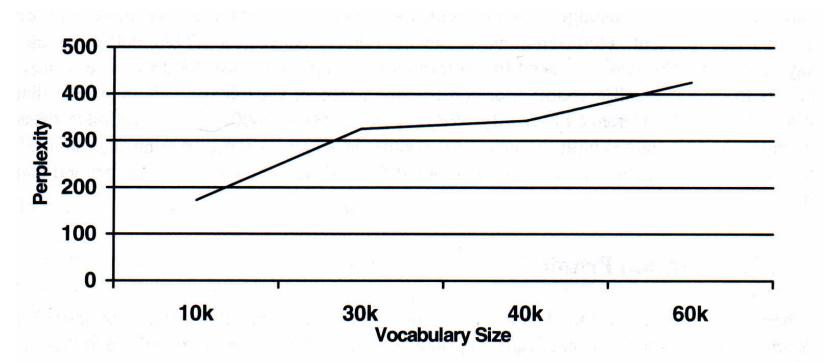


Figure 11.6 The perplexity of bigram with different vocabulary sizes. The training set consists of 500 million words derived from various sources, including newspapers and email. The test set comes from the whole Microsoft Encarta, an encyclopedia that has a wide coverage of different topics.

- A rough rule of thumb (by Rosenfeld)
 - Reduction of 5% in perplexity is usually not practically significant
 - A 10% ~ 20% reduction is noteworthy, and usually translates into some improvement in application performance
 - A perplexity improvement of 30% or more over a good baseline is quite significant

Vocabulary	Perplexity	WER
zero one two three four five six seven eight nine	10	5
John tom sam bon ron susan sharon carol laura sarah	10	7
bit bite boot bait bat bet beat boat burt bart	10	9

Perplexity cannot always reflect the difficulty of a speech recognition task

Tasks of recognizing 10 isolated-words using IBM ViaVoice

Smoothing

- Maximum likelihood (ML) estimate of language models has been shown previously, e.g.:
 - Trigam probabilities

$$P_{ML}\left(z \mid xy\right) = \frac{C\left[xyz\right]}{\sum_{w} C\left[xyw\right]} = \frac{C\left[xyz\right]}{C\left[xy\right]}$$

count

– Bigram probabilities

$$P_{ML}\left(y \mid x\right) = \frac{C\left[xy\right]}{\sum_{w} C\left[xw\right]} = \frac{C\left[xy\right]}{C\left[x\right]}$$

Smoothing (cont.)

- Data Sparseness
 - Many actually possible events (word successions) in the test set may not be well observed in the training set/data
 - E.g. bigram modeling

 $P(read|Mu|an)=0 \implies P(Mu|an read a book)=0$

 $\implies P(W)=0 \qquad \implies P(X|W)P(W)=0$

- Whenever a string W such that P(W) = 0 occurs during speech recognition task, an error will be made

Smoothing (cont.)

- Operations of smoothing
 - Assign all strings (or events/word successions) a nonzero probability if they never occur in the training data
 - Tend to make distributions flatter by adjusting lower probabilities upward and high probabilities downward

Smoothing: Simple Models

- Add-one smoothing
 - For example, pretend each trigram occurs once more than it actually does

$$P_{smooth}(z \mid xy) \approx \frac{C[xyz]+1}{\sum_{w} (C[xyw]+1)} = \frac{C[xyz]+1}{C[xy]+V}$$

V : number of total vocabulary words

Add delta smoothing

$$P_{smooth} (z \mid xy) \approx \frac{C[xyz] + \delta}{C[xy] + V\delta}$$

Should the word "unicorn" receive the same **probability mass** as the word "animal" if they are both unseen in the training data ?

Works badly. DO NOT DO THESE TWO (Joshua Goodman said) SP - Berlin Chen 22

Smoothing: Back-Off Models (1/2)

• The general form for *n*-gram back-off

$$P_{smooth}(w_{i} | w_{i-n+1}, ..., w_{i-1}) = \begin{cases} \hat{P}(w_{i} | w_{i-n+1}, ..., w_{i-1}) & \text{if } C[w_{i-n+1}, ..., w_{i-1}, w_{i}] > 0\\ \alpha(w_{i-n+1}, ..., w_{i-1}) \cdot P_{smooth}(w_{i} | w_{i-n+2}, ..., w_{i-1}) & \text{if } C[w_{i-n+1}, ..., w_{i-1}, w_{i}] = 0 \end{cases}$$

- $\alpha(w_{i-n+1},...,w_{i-1})$: normalizing/scaling factor chosen to make the conditional probability sum to 1

• I.e.,
$$\sum_{w_{i}} P_{smooth} (w_{i} | w_{i-n+1}, ..., w_{i-1}) = 1$$

For example,
$$\alpha(w_{i-n+1}, ..., w_{i-1}) = \frac{1 - \sum_{w_{i}, C[w_{i-n+1}, ..., w_{i-1}, w_{i}] > 0} \hat{P}(w_{i} | w_{i-n+1}, ..., w_{i-1})}{\sum_{w_{j}, C[w_{i-n+1}, ..., w_{i-1}, w_{i}] = 0} \frac{1 - \sum_{w_{i}, C[w_{i-n+1}, ..., w_{i-1}, w_{i}] > 0} \hat{P}(w_{i} | w_{i-n+2}, ..., w_{i-1})}{\sum_{w_{j}, C[w_{i-n+1}, ..., w_{i-1}, w_{i}] = 0} \frac{1 - \sum_{w_{i}, C[w_{i-n+1}, ..., w_{i-1}, w_{i}] > 0} \hat{P}(w_{i} | w_{i-n+2}, ..., w_{i-1})}{\sum_{w_{j}, C[w_{i-n+1}, ..., w_{i-1}, w_{i}] = 0} \frac{1 - \sum_{w_{i}, C[w_{i-n+1}, ..., w_{i-1}, w_{i}] > 0} \hat{P}(w_{i} | w_{i-n+2}, ..., w_{i-1})}{\sum_{w_{j}, C[w_{i-n+1}, ..., w_{i-1}, w_{i}] = 0} \frac{1 - \sum_{w_{i}, C[w_{i-n+1}, ..., w_{i-1}, w_{i}] > 0} \hat{P}(w_{i} | w_{i-n+2}, ..., w_{i-1})}{\sum_{w_{j}, C[w_{i-n+1}, ..., w_{i-1}, w_{i}] = 0} \frac{1 - \sum_{w_{i}, C[w_{i-n+1}, ..., w_{i-1}, w_{i}] > 0} \hat{P}(w_{i} | w_{i-n+2}, ..., w_{i-1})}{\sum_{w_{j}, C[w_{i-n+1}, ..., w_{i-1}, w_{i}] = 0} \frac{1 - \sum_{w_{i}, C[w_{i-n+1}, ..., w_{i-1}, w_{i}] > 0} \hat{P}(w_{i} | w_{i-n+2}, ..., w_{i-1})}{\sum_{w_{j}, C[w_{i-n+1}, ..., w_{i-1}, w_{i}] = 0} \frac{1 - \sum_{w_{i}, C[w_{i-n+1}, ..., w_{i-1}, w_{i}] > 0} \hat{P}(w_{i} | w_{i-n+2}, ..., w_{i-1})}}{\sum_{w_{j}, C[w_{j}, w_{j}] > 0} \frac{1 - \sum_{w_{j}, C[w_{j}, w_{j}] > 0} \hat{P}(w_{j} | w_{j} | w_{j} | w_{j} | w_{j} | w_{j} | w_{j}]}}{\sum_{w_{j}, C[w_{j}, w_{j}] > 0} \frac{1 - \sum_{w_{j}, C[w_{j}, w_{j}] + \sum_{w_{j}, C[w_{j}, w_{j}] > 0} \frac{1 - \sum_{w_{j}, C[w_{j}, w_{j}] + \sum_{w_{j}, C[w_{j}, w_{j}] > 0} \frac{1 - \sum_{w_{j}, C[w_{j}, w_{j}]}{\sum_{w_{j}, C[w_{j}, w_{j}] > 0} \frac{1 - \sum_{w_{j}, C[w_{j}, w_{j}]}{\sum_{w_{j}, C[w_{j}, w_{j}]} + \sum_{w_{j}, C[w_{j}, w_{j}] > 0} \frac{1 - \sum_{w_{j}, C[w_{j}, w_{j}]}{\sum_{w_{j}, C[w_{j}, w_{j}]} + \sum_{w_{j}, C[w_{j}, w_{j}]} \frac{1 - \sum_{w_{j}, C[w_{j}, w_{j}]}{\sum_{w_{j}, C[w_{j}, w_{j}]} + \sum_{w_{j}, C[w_{j}, w_{j}]}} \frac{1 - \sum_{w_{j}, C[w_{j}, w_{j}]}{\sum_{w_{j}, C[w_{j}, w_{j}]} + \sum_{w_{j}, C[w_{j}, w_{j}]} \frac{1 - \sum_{w_{j}, C[w_{j}, w_{j}]}{\sum_{w_{j}, C[w_{j}, w_{j}]} + \sum_{w_{j}, C[w_{j}, w_{j}]} \frac{1 - \sum_{w_{j}, C[w_{j}, w_{j}]$$

Smoothing: Interpolated Models

The general form for Interpolated n-gram back-off

 $P_{smooth}(w_{i} | w_{i-n+1}, ..., w_{i-1}) = \lambda(w_{i-n+1}, ..., w_{i-1}) + (1 - \lambda(w_{i-n+1}, ..., w_{i-1}))P_{smooth}(w_{i} | w_{i-n+2}, ..., w_{i-1})$

$$P_{ML}\left(w_{i} \mid w_{i-n+1}, ..., w_{i-1}\right) = \frac{C\left[w_{i-n+1}, ..., w_{i-1}, w_{i}\right]}{C\left[w_{i-n+1}, ..., w_{i-1}\right]}$$

count

- The key difference between backoff and interpolated models
 - For *n*-grams with nonzero counts, interpolated models use information from lower-order distributions while back-off models do not
 - Moreover, in interpolated models, *n*-grams with the same counts can have different probability estimates

Clustering

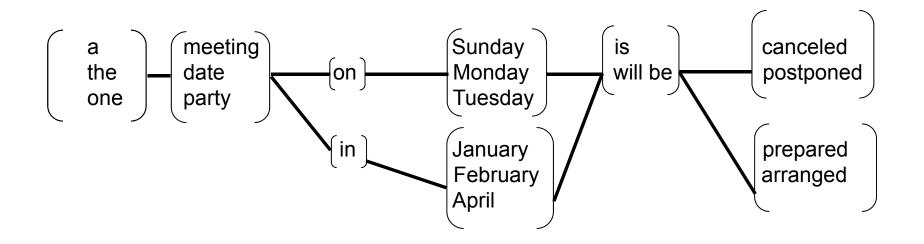
- Class-based language Models
 - Define classes for words that exhibit similar semantic or grammatical behavior

WEEKDAY = Sunday, Monday, Tuesday, ... MONTH = January, February, April, May, June, ... EVENT=meeting, class, party, ...

• E.g., *P*(*Tuesday*| *party on*) is similar to *P*(*Monday*| *party on*)?

Clustering (cont.)

 A word may belong to more than one class and a class may contain more than one word (many-to-many mapping)



 However, we assume hereafter for the class-based language models that each word belongs exactly to one class

Clustering (cont.)

- The *n*-gram model can be computed based on the previous *n*-1 classes
 - If trigram approximation and unique mappings from words to word classes are used (deterministic class assignment)

$$P(w_{i}|w_{i-n+1}...w_{i-1}) \approx P(w_{i}|w_{i-2}, w_{i-1})$$

$$P(w_{i}|w_{i-2}, w_{i-1}) \approx P(w_{i}|Class(w_{i}))P(Class(w_{i})|Class(w_{i-2})Class(w_{i-1}))$$

$$Class(w_{i}): \text{ the class which } w_{i} \text{ belongs to}$$

- Empirically estimate the probabilities $P(w_{i}|Class (w_{i})) = \frac{C[w_{i}]}{C[Class (w_{i})]}$ $P(Class (w_{i})|Class (w_{i-2})Class (w_{i-1})) = \frac{C[Class (w_{i-2})Class (w_{i-1})Class (w_{i})]}{C[Class (w_{i-2})Class (w_{i-1})]}$
 - Further probability smoothing is also needed

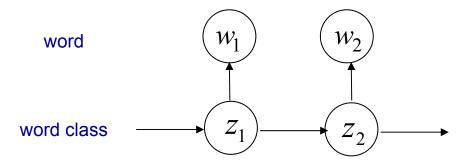
Clustering (cont.)

- Clustering is another way to battle data sparseness problem (smoothing of the language model)
- For general-purpose large vocabulary dictation applications, class-based *n*-grams have not significant improved recognition accuracy
 - Mainly used as a back-off model to complement the lower-order n-grams for better smoothing
- For limited (or narrow discourse) domain speech recognition, the class-based *n*-gram is very helpful
 - Because the class can efficiently encode semantic information for improving keyword-spotting and speech understanding accuracy
 - Good results are often achieved by manual clustering of semantic categories

More on Class-based Bigram Models (1/2)

Jelinek et al., 1992

A kind of first-order hidden Markov model



graphical model representation

Nondeterministic class assignment (each word belongs to multiple word classes)

$$P(w_2 | w_1) = \sum_{z_1} \sum_{z_2} P(z_1 | w_1) \cdot P(z_2 | z_1) \cdot P(w_2 | z_2)$$

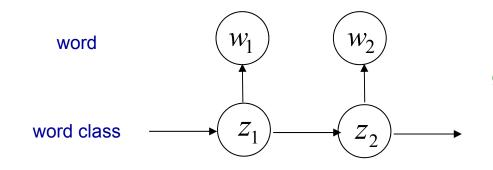
Deterministic class assignment (each word belongs exactly to one word class)

$$P(w_2 | w_1) = P(z_2 | z_1) \cdot P(w_2 | z_2)$$

Both approaches require the estimation of **class bigram** and **word unigram** probabilities.

More on Class-based Bigram Models (2/2)

• Explanation



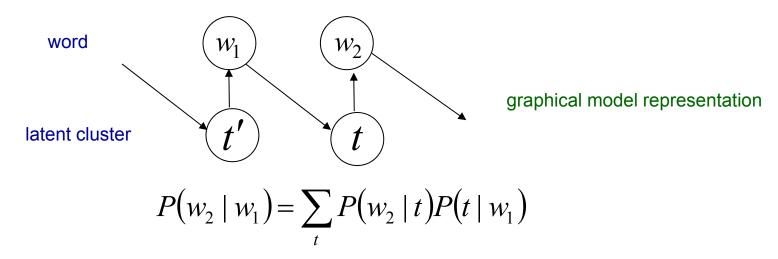
graphical model representation

$$P(w_{2} | w_{1}) = \sum_{z_{1}} \sum_{z_{2}} P(w_{2}, z_{1}, z_{2} | w_{1})$$

= $\sum_{z_{1}} \sum_{z_{2}} P(z_{1} | w_{1}) P(z_{2} | z_{1}, w_{1}) P(w_{2} | z_{2}, z_{1}, w_{1})$
 $\approx \sum_{z_{1}} \sum_{z_{2}} P(z_{1} | w_{1}) P(z_{2} | z_{1}) P(w_{2} | z_{2})$
conditional independence assumptions

Aggregate Markov Model

An alternative approach for class-based bigram LMs



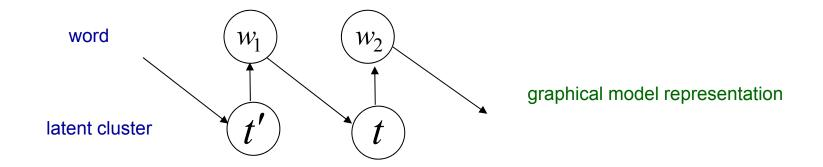
Models trained by maximizing the log-likelihood of the training corpus

$$l = \sum_{w_1, w_2} n(w_1, w_2) \ln P(w_2 \mid w_1)$$

L. Saul and F. Pereira, "Aggregate and mixed-order Markov models for statistical language processing," in *Proc. EMNLP* 1997.

SP - Berlin Chen 31

Aggregate Markov Model: Explanation



$$P(w_{2} | w_{1}) = \sum_{t' t} P(w_{2}, t', t | w_{1})$$

$$= \sum_{t' t} P(t' | w_{1})P(t | t', w_{1})P(w_{2} | t, t', w_{1})$$

$$\approx \sum_{t' t} P(t' | w_{1})P(t | w_{1})P(w_{2} | t)$$

$$= \sum_{t' t} P(w_{2} | t)P(t | w_{1})$$
conditional independence assumptions

Caching (cont.)

- The basic idea of cashing is to accumulate *n*-grams dictated so far in the current document/conversation and use these to create dynamic *n*-grams model
- Trigram interpolated with unigram cache

 $P_{cache}(z \mid xy) \approx \lambda P_{smooth}(z \mid xy) + (1 - \lambda)P_{cache}(z \mid history)$ history : document/conversation dictated so far $P_{cache}(z \mid history) = \frac{C[z \in history]}{length[history]} = \frac{C[z \in history]}{\sum_{w} C[w \in history]}$

• Trigram interpolated with bigram cache


$$\begin{aligned} P_{cache}(z \mid xy) &\approx \lambda P_{smooth}(z \mid xy) + (1 - \lambda)P_{cache}(z \mid y, history) \\ P_{cache}(z \mid y, history) &= \frac{C[yz \in history]}{C[y \in history]} \end{aligned}$$

Caching (cont.)

- Real Life of Caching
 - Someone says "I swear to tell the truth"

Cache remembers!

- System hears "I swerve to smell the soup" ightarrow
- Someone says "The whole truth", and, with cache, system hears "The toll booth." – errors are locked in
- Caching works well when users corrects as they go, poorly or even hurts without correction



by Jim Unger

Known Weakness in Current LM

- Brittleness Across Domain
 - Current language models are extremely sensitive to changes in the style or topic of the text on which they are trained
 - E.g., conversations vs. news broadcasts, fictions vs. politics
 - Language model adaptation
 - In-domain or contemporary text corpora/speech transcripts
 - Static or dynamic adaptation
 - Local contextual (*n*-gram) or global semantic/topical information
- False Independence Assumption
 - In order to remain trainable, the *n*-gram modeling assumes the probability of next word in a sentence depends only on the identity of last *n*-1 words
 - *n*-1-order Markov modeling

LM Integrated into Speech Recognition

 Theoretically, the MAP approach for speech recognition is obtained by

$$\hat{W} = \arg \max_{W} P(W) P(X|W)$$

- Practically, language model is a better predictor while acoustic probabilities aren't "real" probabilities
 - Multiplied by a factor β to penalize insertions

$$\hat{W} = \arg \max_{W} P(W)^{\alpha} P(X|W) \cdot \beta^{length(W)}$$
, where α , β can be empirically decided

• E.g.,
$$\alpha = 8$$

Good-Turing Estimate

 First published by Good (1953) while Turing is acknowledged

Use the notation *m*-grams instead of *n*-grams here

- A smoothing technique to deal with infrequent *m*-grams (*m*-gram smoothing), but it usually needs to be used together with other back-off schemes to achieve good performance
- How many words were seen once? Estimate for how many are unseen. All other estimates are adjusted (downward) to give probabilities for unseen

Good-Turing Estimate (cont.)

• For any *m*-gram, $a = w_1^m$, that occurs *r* times ($r = c[w_1^m]$), we pretend it occurs *r** times ($r^* = c^*[w_1^m]$),

$$r^* = (r+1)\frac{n_{r+1}}{n_r}$$
, A new frequency count

Not a conditional probability !

where
$$n_r$$
 is the number of m - grams that occurs exactly r times
in the training data

- The probability estimate for a *m*-gram, $a = w_1^m$, with *r* counts $P_{GT}(a) = \frac{r^*}{N}$, where *N* is the size (total word counts) of the training data

The size (word counts) of the training data remains the same

Let
$$\sum_{r=1}^{\infty} r \cdot n_r = N$$
$$\widetilde{N} = \sum_{r=0}^{\infty} r^* \cdot n_r = \sum_{r=0}^{\infty} (r+1) \cdot n_{r+1} = \sum_{r'=1}^{\infty} r' \cdot n_{r'} = N \quad (\text{set } r' = r+1)$$
$$\text{SP-Berlin Chen 38}$$

Good-Turing Estimate (cont.)

 It follows from above that the total probability estimate used for the set of *m*-grams that actually occur in the sample is

$$\sum_{w_1^m, c \in [w_1^m]} P_{GT} \left(w_1^m \right) = 1 - \frac{n_1}{N}$$

 The probability of observing some previously unseen mgrams is

$$\sum_{w_1^m, c \in [w_1^m]} P_{GT} \left(w_1^m \right) = \frac{n_1}{N}$$

Which is just a fraction of the singletons (*m*-grams occurring only once) in the text sample

Good-Turing Estimate: Example

- Imagine you are fishing. You have caught 10 Carp (鯉魚), 3 Cod (鱈魚), 2 tuna(鮪魚), 1 trout(鱒魚), 1 salmon(鮭魚), 1 eel(鰻魚)
- How likely is it that next species is new?
 - $p_0 = n_1 / N = 3 / 18 = 1 / 6$
- How likely is eel? 1*
 - $n_1 = 3, n_2 = 1$
 - $-1^* = (1+1) \times 1/3 = 2/3$
 - $P(eel) = 1^*/N = (2/3)/18 = 1/27$
- How likely is tuna? 2*
 - $n_2 = 1, n_3 = 1$
 - $-2^* = (2+1) \times 1/1 = 3$
 - $P(tuna) = 2^*/N = 3/18 = 1/6$
- But how likely is Cod? 3*
 - Need a smoothing for n_4 in advance

Good-Turing Estimate (cont.)

- The Good-Turing estimate may yield some problems when n_{r+1}=0
 - An alternative strategy is to apply Good-Turing to the *m*-grams (events) seen at most *k* times, where *k* is a parameter chosen so that $n_{r+1} \neq 0, r=1,...,k$

Good-Turing Estimate (cont.)

- For Good-Turing estimate, it may happen that an *m*-gram (event) occurring *k* times takes on a higher probability than an event occurring *k*+1 times
 - The choice of k may be selected in an attempt to overcome such a drawback

$$\hat{P}_{GT}\left(a_{k}\right) = \frac{k+1}{N} \cdot \frac{n_{k+1}}{n_{k}}$$
$$\hat{P}_{GT}\left(a_{k+1}\right) = \frac{k+2}{N} \cdot \frac{n_{k+2}}{n_{k+1}}$$

- Experimentally, *k* ranging from 4 to 8 will not allow the about condition to be true (for $r \le k$)

$$\hat{P}_{GT}(a_{k}) < \hat{P}_{GT}(a_{k+1}) \Rightarrow (k+1) \cdot n_{k+1}^{2} - n_{k} \cdot n_{k+2}(k+2) < 0$$

Katz Back-off Smoothing

- Extend the intuition of the Good-Turing estimate by adding the combination of higher-order language models with lower-order ones
 - E.g., bigrams and unigram language models
- Larger counts are taken to be reliable, so they are not discounted
 - E.g., for frequency counts r > k
- Lower counts are discounted, with total reduced counts assigned to unseen events, based on the Good-Turning estimate
 - E.g., for frequency counts $r \le k$

• Take the bigram (*m*-gram, *m*=2) counts for example:

$$C^{*}[w_{i-1}w_{i}] = \begin{cases} r & \text{if } r > k \\ d_{r}r & \text{if } k \ge r > 0 \\ \beta(w_{i-1})P_{Katz}(w_{i}) & \text{if } r = 0 \end{cases}$$

$$1. \quad r = C \left[w_{i-1} w_i \right]$$

2. $d_r \approx \frac{r^*}{r}$: discount constant, satisfying to the following Note: d_r should be calculated for different *m*-gram counts and different *m*-gram histories, e.g., $w_{i:1}$ here 3. $\beta(w_{i-1}) = \frac{\sum_{w_i} C[w_{i-1}w_i] - \sum_{w_i:C[w_{i-1}w_i] \ge 0} C^*[w_{i-1}w_i]}{\sum_{w_i:C[w_{i-1}w_i] \ge 0} P_{Katz}(w_i)}$ Assume lower level LM probability has been defined SP- Berlin Chen. 44

Derivation of the discount •

Two constraints are imposed $\begin{cases} \sum_{r=1}^{k} n_r (1-d_r) r = n_1 \\ d_r = \mu \frac{r^*}{r} \end{cases}$ Also, the following equation is known $\sum_{r=1}^{k} rn_{r} - \sum_{r=1}^{k} r^{*}n_{r} = n_{1} - (k+1)n_{k+1}$ $\Rightarrow \sum_{r=1}^{k} (rn_{r} - r^{*}n_{r}) = n_{1} - (k+1)n_{k+1}$ $\Rightarrow \frac{\sum_{r=1}^{k} n_r (r - r^*)}{n_1 - (k+1)n_{k+1}} = 1$ $\Rightarrow \frac{\sum_{r=1}^{k} n_r (r - r^*)n_1}{n_1 - (k+1)n_{k+1}} = n_1$ Both sides multiplied by n_1 $\Rightarrow \sum_{r=1}^{k} \frac{n_r (r - r^*) n_1}{n_r - (k+1) n_{r-1}} = n_1 \quad (1)$

t constant:
$$d_r = \frac{r}{1 - \frac{n_1}{1 - \frac{(k+1)n_{k+1}}{n_1}}}$$

$$\sum_{r=1}^k n_r [1 - d] r = n_1$$

$$\Rightarrow \sum_{r=1}^k n_r \left[1 - \mu \frac{r^*}{r} \right] r = n_1$$

$$\Rightarrow \sum_{r=1}^k n_r [r - \mu r^*] = n_1 \quad (2)$$

 r^* $(k+1)n_{k+1}$

If equations (1) and (2) are related together, we have

$$\Rightarrow \frac{(r-r^{*})n_{1}}{n_{1}-(k+1)n_{k+1}} = r - u r^{*} \quad (3)$$

$$\Rightarrow \frac{(r-r^{*})n_{1}}{r[n_{1}-(k+1)n_{k+1}]} = 1 - u \frac{r^{*}}{r} = 1 - d_{r}$$

$$\Rightarrow d_{r} = 1 - \frac{(r-r^{*})n_{1}}{r[n_{1}-(k+1)n_{k+1}]}$$
Both sides divided by r
SR. Partin Chap. 44

sides

• Derivation of the discount constant d_r

$$\Rightarrow d_{r} = 1 - \frac{(r - r^{*})n_{1}}{r[n_{1} - (k + 1)n_{k+1}]}$$

$$= \frac{r[n_{1} - (k + 1)n_{k+1}] - (r - r^{*})n_{1}}{r[n_{1} - (k + 1)n_{k+1}]}$$

$$= \frac{r^{*}n_{1} - r(k + 1)n_{k+1}}{r[n_{1} - (k + 1)n_{k+1}]}$$

$$\Rightarrow d_{r} = \frac{\frac{r^{*}}{n_{1}} - \frac{(k + 1)n_{k+1}}{n_{1}}}{1 - \frac{(k + 1)n_{k+1}}{n_{1}}}$$
Both the nominator and denominator are divided by $r \cdot n_{1}$

Take the conditional probabilities of bigrams (*m*-gram, *m*=2) for example:

$$P_{Katz} (w_i | w_{i-1}) = \begin{cases} C[w_{i-1}, w_i] / C[w_{i-1}] & \text{if } r > k \\ d_r C[w_{i-1}, w_i] / C[w_{i-1}] & \text{if } k \ge r > 0 \\ \alpha(w_{i-1}) P_{Katz}(w_i) & \text{if } r = 0 \end{cases}$$

1. discount constant

$$d_{r} = \frac{\frac{r^{*}}{r} - \frac{(k+1)n_{k+1}}{n_{1}}}{1 - \frac{(k+1)n_{k+1}}{n_{1}}}$$

2. normalizing constant

$$\alpha(w_{i-1}) = \frac{1 - \sum_{w_i: C[w_{i-1}w_i] > 0} P_{Katz}(w_i|w_{i-1})}{\sum_{w_i: C[w_{i-1}w_i] = 0} P_{Katz}(w_i)}$$
SP - Berlin Chen 47

Katz Back-off Smoothing: Example

A small vocabulary consists of only five words,
 i.e., V = {w₁, w₂,...,w₅}. The frequency counts for word pairs started with w₁ are:

 $C[w_1, w_2] = 3, C[w_1, w_3] = 2, C[w_1, w_4] = 1, C[w_1, w_1] = C[w_1, w_5] = 0$, and the word frequency counts are:

 $C[w_1] = 6, C[w_2] = 8, C[w_3] = 10, C[w_4] = 6, C[w_3] = 4$

Katz back-off smoothing with Good-Turing estimate is used here for word pairs with frequency counts equal to or less than two. Show the conditional probabilities of word bigrams started with w_1 , i.e.,

$$P_{Katz}(w_1|w_1), P_{Katz}(w_2|w_1), ..., P_{Katz}(w_5|w_1)?$$

Katz Back-off Smoothing: Example (cont.)

 $r^* = (r+1)\frac{n_{r+1}}{n_r}$, where n_r is the number of n - grams that occurs exactly r times

in the training data

$$\therefore P_{Katz} (w_{2}|w_{1}) = P_{ML} (w_{2}|w_{1}) = \frac{3}{6} = \frac{1}{2}$$

$$1^{*} = (1+1) \cdot \frac{1}{1} = 2, \quad 2^{*} = (2+1) \cdot \frac{1}{1} = 3$$

$$d_{2} = \frac{\frac{3}{2} - \frac{(2+1) \cdot 1}{1}}{1 - \frac{(2+1) \cdot 1}{1}} = \frac{\frac{3}{2} - 3}{-2} = \frac{3}{4}, \quad d_{1} = \frac{\frac{2}{1} - \frac{(2+1) \cdot 1}{1}}{1 - \frac{(2+1) \cdot 1}{1}} = \frac{2 - 3}{1 - 3} = \frac{1}{2}$$
For $r = 2 \Rightarrow P_{Katz} (w_{3}|w_{1}) = d_{2} \cdot P_{ML} (w_{3}|w_{1}) = \frac{3}{4} \cdot \frac{2}{6} = \frac{1}{4}$
For $r = 1 \Rightarrow P_{Katz} (w_{4}|w_{1}) = d_{1}P_{ML} (w_{4}|w_{1}) = \frac{1}{2} \cdot \frac{1}{6} = \frac{1}{12}$

$$\alpha (w_{1}) = \frac{1 - \frac{1}{2} - \frac{1}{4} - \frac{1}{12}}{\frac{6}{34} + \frac{4}{34}} = \frac{34}{10} \cdot \frac{2}{12}$$
Noteice that $P_{Katz} (w) = P_{ML} (w)$ here
For $r = 0 \Rightarrow P_{Katz} (w_{1}|w_{1}) = \alpha (w_{1}) \cdot P_{ML} (w_{1}) = \frac{34}{10} \cdot \frac{2}{12} \cdot \frac{6}{34} = \frac{1}{10}$

$$P_{Katz} (w_{5}|w_{1}) = \alpha (w_{1}) \cdot P_{ML} (w_{5}) = \frac{34}{10} \cdot \frac{2}{12} \cdot \frac{4}{34} = \frac{1}{15}$$

 $d_{r} = \frac{\frac{r^{*}}{r} - \frac{(k+1)n_{k+1}}{n_{1}}}{1 - \frac{(k+1)n_{k+1}}{n_{1}}}$

And $P_{Katz} (w_1 | w_1) + P_{Katz} (w_2 | w_1) + \dots + P_{Katz} (w_5 | w_1) = 1$

SP - Berlin Chen 49

Kneser-Ney Back-off Smoothing

- 1995
- Absolute discounting without the Good-Turning estimate
- The lower *n*-gram (back-off *n*-gram) is not proportional to the number of occurrences of a word but instead to the number of different words that it follows, e.g.:
 - In "San Francisco", "Francisco" only follows a single history, it should receive a low unigram probability

San Salvador ?	At Salvador	P(Salvador At) ?
San Salvauor :	At Francisco	P(Francisco At) ?

 In "US dollars", "TW dollars" etc., "dollars" should receive a high unigram probability

•	Ċ(I	JS dollars)=200 HK dollars)=100 TW dollars)=25
		•

Kneser-Ney Back-off Smoothing (cont.)

Take the conditional probabilities of bigrams (*m*-gram, *m*=2) for example:

$$P_{KN}(w_i|w_{i-1}) = \begin{cases} \frac{\max\{C[w_{i-1}, w_i] - D, 0\}}{C[w_{i-1}]} & \text{if } C[w_{i-1}, w_i] > 0\\ \alpha(w_{i-1})P_{KN}(w_i) & \text{otherwise} \end{cases}$$

$$1. P_{KN}(w_i) = C[\bullet w_i] / \sum_{w_j} C[\bullet w_j],$$

$$C[\bullet w_i] \text{ is the unique words preceding } w_i$$

2. normalizing constant

$$\alpha(w_{i-1}) = \frac{1 - \sum_{w_i: C[w_{i-1}w_i] \ge 0} \frac{\max\{C[w_{i-1}w_i] - D, 0\}}{C[w_{i-1}]}}{\sum_{w_i: C[w_{i-1}w_i] = 0} P_{KN}(w_i)}$$
SP - Berlin Chen 51

Kneser-Ney Back-off Smoothing: Example

Given a text sequence as the following:
 SABCAABBCS (S is the sequence's start/end marks)
 Show the corresponding unigram conditional probabilities:

$$C[\bullet A] = 3 \qquad C[\bullet B] = 2$$

$$C[\bullet C] = 1 \qquad C[\bullet S] = 1$$

$$\Rightarrow P_{KN} (A) = \frac{3}{7}$$

$$P_{KN} (B) = \frac{2}{7}$$

$$P_{KN} (C) = \frac{1}{7}$$

$$P_{KN} (S) = \frac{1}{7}$$

Katz vs. Kneser-Ney Back-off Smoothing

- Example 1: Wall Street Journal (JSW), English
 - A vocabulary of 60,000 words and a corpus of 260 million words (read speech) from a newspaper such as Wall Street Journal

 Table 11.2 N-gram perplexity and its corresponding speaker-independent speech recognition word error rate.

Models	Perplexity	Word Error Rate
Unigram Katz	1196.45	14.85%
Unigram Kneser-Ney	1199.59	14.86%
Bigram Katz	176.31	11.38%
Bigram Kneser-Ney	176.11	11.34%
Trigram Katz	95.19	9.69%
Trigram Kneser-Ney	91.47	9.60%

Katz vs. Kneser-Ney Back-off Smoothing (cont.)

- Example 2: Broadcast News Speech, Mandarin
 - A vocabulary of 72,000 words and a corpus of 170 million Chinese characters from Central News Agency (CNA)
 - Tested on Mandarin broadcast news speech collected in Taiwan, September 2002, about 3.7 hours

Models	Perplexity	Character Error Rate (after tree-copy search, TC)
Bigram Katz	959.56	16.81
Bigram Kneser-Ney	942.34	18.17
Tigram Katz	752.49	14.62
Tigram Kneser-Ney	670.24	14.90

 The perplexities are high here, because the LM training materials are not speech transcripts but merely newswire texts
 SP - Berlin Chen 54

Interpolated Kneser-Ney Smoothing

- Always combine both the higher-order and the lowerorder LM probability distributions
- Take the bigram (*m*-gram, *m*=2) conditional probabilities for example:

$$P_{IKN}(w_i \mid w_{i-1}) = \frac{\max\{C[w_{i-1}w_i] - D, 0\}}{C[w_{i-1}]} + \lambda(w_{i-1})\frac{C[\bullet w_i]}{\sum_{w} C[\bullet w]}$$

- Where
 - $C[\bullet w_i]$: the number of unique words that precede w_i
 - $\lambda(w_{i-1})$: a normalizing constant that makes the probabilities sum to 1

$$\lambda(w_{i-1}) = \frac{D}{C[w_{i-1}]} C[w_{i-1} \bullet] \xrightarrow{C[w_{i-1} \bullet]: \text{ the number of unique words that}}_{\text{follow the history } w_{i-1}}$$

Interpolated Kneser-Ney Smoothing (cont.)

The exact formula for interpolated Kneser-Ney smoothed trigram conditional probabilities

$$P_{IKN}(w_{i} | w_{i-2}w_{i-1}) = \frac{\max\{C[w_{i-2}w_{i-1}w_{i}] - D_{3}, 0\}}{C[w_{i-2}w_{i-1}]} + \lambda(w_{i-2}w_{i-1})P_{IKN}(w_{i} | w_{i-1})$$

$$P_{IKN}(w_{i} | w_{i-1}) = \frac{\max\{C[\bullet w_{i-1}w_{i}] - D_{2}, 0\}}{\sum_{w}C[\bullet w_{i-1}w]} + \lambda(w_{i-1})P_{IKN}(w_{i})$$

$$P_{IKN}(w_{i}) = \frac{\max\{C[\bullet w_{i}] - D_{1}, 0\}}{\sum_{w}C[\bullet w]} + \lambda\frac{1}{|V|}$$

For the *IKN* bigram and unigram, the number of unique words that precede a given history is considered, instead of the frequency counts.

Back-off vs. Interpolation

- When determining the probability of *n*-grams with nonzero counts, interpolated models use information from lower-order distributions while back-off models do not
- In both back-off and interpolated models, lower-order distributions are used in determining the probability of *n*-grams with zero counts
- It is easy to create a back-off version of an interpolated algorithm by modifying the normalizing constant (?)

Witten-Bell Discounting

- A much better smoothing method that is only slightly more complex than add-one
- The count of "first time" *n*-grams is just for the number of *n*-gram types we have already seen in data
 - Probability of total unseen (zero-count) *n*-grams

$$\left[\sum_{i:c_i=0}^{n} p_i^*\right] = \frac{T}{N+T}$$

- T: the types of *n*-grams we have already seen
- T differs from V (V : total types of *n*-grams defined beforehand)

• Probability mass is equally divided up to among all the zero-count *n*-grams

$$p_i^* = \frac{T}{Z(N+T)},$$

where $Z = \sum_{i: C_i=0} 1$ (number of *n* - gram types with zero - counts)

• Discounted probability of the seen *n*-grams

$$p_i^* = \frac{c_i}{N+T} \quad \text{if } c_i > 0$$
$$(c_i: \text{the count of a seen } n - \text{gram } i)$$

• Another formulation (in terms of frequency count)

$$c_i^* = \begin{cases} \frac{T}{Z} \frac{N}{N+T}, & \text{if } c_i = 0\\ c_i \frac{N}{N+T}, & \text{if } c_i > 0 \end{cases}$$

- Example (of unigram modeling)
 - $V = \{A, B, C, D, E\}, |V| = 5$
 - **S**={A, A, A, A, A, B, B, B, C, C}, N=|**S**|=10
 - 5 for 'A', 3 for 'B', 2 for 'C', 0 for 'D', 'E', $T = |\{A, B, C\}| = 3, Z = 2$
 - P(A)=5/(10+3)=0.385
 - P(B)=3/(10+3)=0.23
 - P(C)=2/(10+3)=0.154
 - $P(D)=P(E)=3/(10+3)^{*}(1/2)=0.116$

- Extended to Bigram Modeling
 - Consider bigrams with the history word W_{χ}
 - For zero-count bigrams (with w_x as the history)

$$\begin{bmatrix} \sum_{i:C(w_x w_i)=0} p^*(w_i \mid w_x) \end{bmatrix} = \frac{T(w_x)}{C(w_x) + T(w_x)}$$
$$p^*(w_i \mid w_x) = \frac{T(w_x)}{Z(w_x)(C(w_x) + T(w_x))}$$

- $C(w_x)$: frequency count of word W_x in the corpus

- $T(w_x)$: types of nonzero-count bigrams (with w_x as the history)
- $Z(w_x)$: types of zero-count bigrams (with w_x as the history) $Z(w_x) = \sum_{i:C(w_xw_i)=0} 1$

SP - Berlin Chen 61

- Extended to Bigram Modeling
 - For nonzero-count bigrams (with W_{χ} as the history)

$$p^{*}(w_{i} \mid w_{x}) = \frac{C(w_{x}w_{i})}{C(w_{x}) + T(w_{x})}$$